# Short-term responses of ecosystem carbon fluxes to experimental soil warming at the Swiss alpine treeline

Frank Hagedorn · Melissa Martin · Christian Rixen · Silvan Rusch · Peter Bebi · Alois Zürcher · Rolf T. W. Siegwolf · Sonja Wipf · Christophe Escape · Jacques Roy · Stephan Hättenschwiler

Received: 17 November 2008/Accepted: 12 February 2009/Published online: 1 April 2009 © Springer Science+Business Media B.V. 2009

Abstract Climatic warming will probably have particularly large impacts on carbon fluxes in high altitude and latitude ecosystems due to their great stocks of labile soil C and high temperature sensitivity. At the alpine treeline, we experimentally warmed undisturbed soils by 4 K for one growing season with heating cables at the soil surface and measured the response of net C uptake by plants, of soil respiration, and of leaching of dissolved organic carbon (DOC). Soil warming increased soil CO2 effluxes instantaneously and throughout the whole vegetation period  $(+45\%; +120 \text{ g C m y}^{-1})$ . In contrast, DOC leaching showed a negligible response of a 5% increase (NS). Annual C uptake of new shoots was not significantly affected by elevated soil temperatures, with a 17, 12, and 14% increase for larch, pine, and dwarf shrubs, respectively, resulting in an overall increase in net C uptake by plants of 20-40 g C m<sup>-2</sup>y<sup>-1</sup>. The  $Q_{10}$  of 3.0 measured for soil respiration did not change compared to a 3-year period before the warming treatment started, suggesting little impact of warming-induced lower soil moisture (-15% relative decrease) or increased soil C losses. The fraction of recent plant-derived C in soil respired CO<sub>2</sub> from warmed soils was smaller than that from control soils (25 vs. 40% of total C respired), which implies that the warming-induced increase in soil CO2 efflux resulted mainly from mineralization of older SOM rather than from stimulated root respiration. In summary, one season of 4 K soil warming, representative of hot years, led to C losses from the studied alpine treeline ecosystem by increasing SOM decomposition more than C gains through plant growth.

F. Hagedorn ( ) · S. Rusch · A. Zürcher · S. Wipf Swiss Federal Institute for Forest, Snow and Landscape Research (WSL), 8093 Birmensdorf, Switzerland e-mail: hagedorn@wsl.ch

M. Martin · C. Rixen · P. Bebi WSL Institute for Snow and Avalanche Research SLF, Flüelastrasse 11, 7260 Dayos, Switzerland

R. T. W. Siegwolf Paul-Scherrer Institut, 5232 Villigen-PSI, Switzerland

C. Escape · J. Roy · S. Hättenschwiler Centre of Functional Ecology and Evolution, CEFE-CNRS, 1919 route de Mende, 34293 Montpellier, France **Keywords** Carbon · Climate change · Dissolved organic carbon · Soil organic matter · Soil respiration · Stable isotopes · Temperature · Treeline

#### Introduction

Feedbacks between terrestrial ecosystems and the ongoing climatic changes are one of the key uncertainties in predicting global warming (Davidson and Janssens 2006; Heimann and Reichstein 2008). Although the effects of rising temperatures on single



processes have been studied intensively, a comprehensive understanding of whole ecosystem responses to global warming still remains elusive (see metaanalysis by Rustad et al. 2001). Arctic and alpine regions are likely to be particularly affected by climate warming because observed temperature increases in these areas are higher than anywhere else (IPCC 2007; Rebetez and Reinhard 2008). Moreover, high latitude/altitude ecosystems might be more sensitive than other types of ecosystems because plant growth is often limited by low temperature (Körner 1998), and soil respiration is more sensitive to warming at lower temperatures (Kirschbaum 1995). In addition, high latitude/altitude ecosystems store the greatest fraction of their carbon stocks in soils (IPCC 2007), and compared to temperate ecosystems, cold soils were found to comprise more labile soil organic matter (SOM) because decomposition and humification proceses are slow (Jenny 1926; Sjögersten et al. 2003).

Plant growth responses to increased temperature have been studied in situ in both arctic (see review by Dormann and Woodin 2002) and alpine (Kudo and Suzuki 2003) ecosystems. Results indicate delayed growth stimulation by 2 or more years after initiation of warming in these ecosystems dominated by slow-growing plants of determinate growth (Shaver et al. 1986; Parsons et al. 1994). The magnitude of growth responses and thus of net C uptake rates, however, have been found to be highly ecosystem and plant species specific (e.g., Hartley et al. 1999). As the alpine treeline has received little attention in experimental warming studies (but see Danby and Hik 2007), growth responses to warming in these ecosystems remain largely unknown.

Since temperature drives soil respiration rates (Davidson and Janssens 2006), we might expect increasing C losses from ecosystems under climatic warming. The stimulation of soil respiration by increased temperatures, however, could be counterbalanced by changing carbon inputs from plants (Oberbauer et al. 2007), by declining soil moisture (Saleska et al. 1999), by an 'acclimatization' through physiologically adapting microbial communities, or by declining resource availability (Luo et al. 2001; Melillo et al. 2002). Moreover, soil respiration is essentially driven by recent photosynthates (Högberg et al. 2001), and thus, the response of soil CO<sub>2</sub> effluxes to rising temperatures also depends on how

plants and their C allocation to below-ground sinks respond to warming (Schindlbacher et al. 2009).

In contrast to soil respiration, little is known about the temperature dependency of DOC leaching as the second major pathway of C loss from ecosystems (Harrison et al. 2008). Although DOC production is at least partly microbial driven, concentrations of DOC in the field are generally only weakly related to temperature since (1) water fluxes are important codrivers (2) inputs of fresh litter vary across seasons (3) DOC is a net product of DOC generation and consumption, and (4) DOC is also released by physico-chemical processes (Michalzik et al. 2001). Laboratory and soil transplant studies using 'undisturbed' soil columns suggest that the  $Q_{10}$  of DOC production is much lower than that of soil respiration (Christ and David 1996; Harrison et al. 2008). However, interpretation of these short-term experiments is limited by the physical disturbance of soils during sampling.

Although C fluxes between ecosystems and the atmosphere have been studied intensively, the reasons for intra-annual variability and the responses to extreme meteorological conditions, such as the hot and dry year 2003, are still not well understood (Ciais et al. 2005; Heimann and Reichstein 2008). A promising approach to improve our knowledge of the complex impacts of climatic changes and of climate variability is the in situ manipulation of climatic conditions. So far, experimental warming in colder climates has mainly occurred at high latitudes (Oechel et al. 1993; Oberbauer et al. 2007) and in boreal forests (Niinistö et al. 2004; Bronson et al. 2008). Results indicate ecosystem-dependent responses in C fluxes with initial C losses in dry tundra and boreal forests, but dampened effects under anoxic conditions. The only study at high altitude was done in a dry alpine meadow in Colorado, and showed that soil heating had stronger indirect than direct effects on soil C cycling by changing plant species composition and inducing moisture limitations for soil respiration (Saleska et al. 1999).

Our study aimed at estimating how carbon fluxes in alpine treeline ecosystems with undisturbed soils and thick organic layers respond to in situ soil warming. In our experiment, we warmed soils by a constant 4 K throughout the snow-free period with heating cables laid out on the soil surface. The soil warming was conducted within a long-term CO<sub>2</sub>



enrichment study, which provides a unique <sup>13</sup>C label for recent plant-derived C in soils. Our objectives were (1) to estimate the in situ temperature dependency of soil respiration and DOC leaching (2) to determine if soil warming induces a moisture limitation for soil C fluxes and plant growth; and (3) to quantify how the 1-year warming treatment, as a proxy for hot years, affects the C balance of alpine treelines.

#### Materials and methods

## Study site description

The soil warming study was carried out at Stillberg (2,180 m a.s.l.) in the Central Alps near Davos, Switzerland, where a long-term research site was established in the late 1950s to study climate-growth relationships (Senn and Schönenberger 2001). Longterm average annual precipitation is 1,050 mm, mean maximum snow depth is 1.50 m, mean annual temperature is 1.4°C, and average January and July temperatures are -5.8°C and 9.4°C, respectively. The terrain is rather steep, with slopes of 25–30° facing north-east. Parent material is Paragneiss. Soil types are sandy Ranker and Podzols (Lithic Cryumbrepts and Typic Cryorthods). The organic layers are Humimors dominated by 5-20 cm thick Oa horizons (Bednorz et al. 2000; Hagedorn et al. 2008). Soil characteristics are given in Table 1.

## Experimental set-up

The combined CO<sub>2</sub> enrichment—soil warming experiment was conducted at the upper end of an afforestation experiment established in 1975 slightly

above the natural treeline. Three treeline species, *Larix decidua* L., *Pinus cembra* L., and *Pinus uncinata* Ramond, were planted across an area of 5 ha spanning an altitudinal range of 2,080–2,230 m a.s.l. Thirty-two years later, the trees at the upper end of the plantation are currently approximately 2 m tall and they form a sparse open canopy with dense understory vegetation composed predominantly of ericaceous dwarf shrubs, such as *Vaccinium myrtillus*, *Vaccinium uliginosum*, and *Empetrum hermaphroditum*, and of common herbaceous species, such as *Gentiana punctata*, *Homogyne alpina*, and *Melampyrum pratense*.

## CO<sub>2</sub> enrichment

In 2001, we established experimental CO<sub>2</sub> enrichment within a relatively homogeneous 2,500 m<sup>2</sup> area (Hättenschwiler et al. 2002). Forty plots, each with an individual Larix or Pinus tree in the centre and at least 1 m apart from each other, were organized into 10 groups of four neighbouring plots to facilitate logistics of CO<sub>2</sub> distribution and regulation. Five of these ten groups were randomly assigned to an elevated CO<sub>2</sub> treatment, while the remaining groups served as controls, resulting in a split-plot design. The 20 elevated CO<sub>2</sub> plots were enriched with CO<sub>2</sub> using a FACE-set-up, in which pure CO<sub>2</sub> is released through 24 vertically hanging laser-punched drip irrigation tubes fixed on steel frames enclosing an area of 1.1 m<sup>2</sup> (Hättenschwiler et al. 2002). Concentrations of CO<sub>2</sub> were recorded every 10 min in all cardinal points in one plot per group. These concentrations were used to adjust the CO2 addition. The multiple-year growing season average of CO<sub>2</sub> concentration was  $566 \pm 75 \text{ ppm}_{v}$  under elevated  $CO_2$  and  $370 \pm 3$  ppm<sub>v</sub> under ambient  $CO_2$  (see Hättenschwiler et al. 2002; Handa et al. 2006). In

**Table 1** Soil properties of the treeline ecosystem at 2,200 m a.s.l., Stillberg, Switzerland

Horizon	Depth (cm)	Soil density <sup>a</sup> (g cm <sup>-3</sup> )	Fraction sand <sup>b</sup> (%)	pH (CaCl <sub>2</sub> )	Soil organic C (%)	C/N mass ratio
Oi	7–6	0.07	ND	ND	46.3	46.2
Oe	6–5	0.13	ND	ND	45.1	28.1
Oa	5-0	0.16	ND	4.2	40.8	27.2
AE	0-20	0.85	60	3.8	4.7	21.3
Bh	20-45	0.91	61	4.0	3.9	25.1
Bs	45-80	1.10	65	4.2	4.2	29.1

<sup>&</sup>lt;sup>a</sup> Fine earth per volume soil



b Particle sizes >63 μm

2006, we modified the  $CO_2$  enrichment system by putting the steel frames and the vertical tubes down to a height of 50 cm thereby adding  $CO_2$  to the dwarf shrubs and lower parts of trees, In addition, laser perforated tubes were woven into the tree crowns and adjusted to match 570 ppm<sub>v</sub>  $CO_2$  using a portable IRGA. The mean  $CO_2$  concentrations under elevated  $CO_2$  were  $580 \pm 60$  ppm<sub>v</sub> within the rings and  $555 \pm 70$  ppm<sub>v</sub> in the tree crowns.

## Soil warming

The warming experiment was installed in half of the plots (10 at ambient CO<sub>2</sub> and 10 at elevated CO<sub>2</sub>) during summer 2006. On the ground surface of each plot, woven under the aboveground shoots of the dwarf shrubs, 26 m of 420 W-heating cables (SPS-S004026, Chromalox-ETIREX, Soissons, France) were laid out in spirals with a 5 cm distance between neighbouring cables. Preliminary tests were conducted during 2005 and 2006 to determine the cable length, density and power required to achieve the target temperature, while at the same time assuring that maximum cable surface temperatures would not exceed 45°C. The 4 K soil warming treatment was achieved by switching the power supply on and off in 1 min intervals and was applied continuously (day and night). In 2007, the warming treatment began directly after snowmelt (23rd May) and was switched off just before the site was covered in snow for winter (17th October) to avoid an interaction between soil temperature and snowmelt or snow cover.

## Sampling and field measurements

Air and soil temperatures were measured at -3, -5 and -10 cm in the soil plus 5, 10, 20, 100 and 200 cm in 4–10 plots per warming treatment using temperature sensors (Hobo Pro v2, Onset Computer Corporation and ibuttons, Maxim Integrated Products DS1922L). Air humidity was measured with ibutton DS1923 sensors. Volumetric soil moisture was repeatedly measured by Frequency Domain Reflectometry with a Theta sonde ML2x probe (Delta-T, UK) at fixed locations in all 40 plots. Readings were converted using a soil-specific equation derived from a lab calibration with soil from all groups. Gravimetric soil moisture was determined in mid July 2007 by taking five soil samples (0–5 cm depth) per plot

with a soil corer (2 cm) and measuring the decrease in weight after drying soil samples at 105°C.

Soil solution was collected in all plots by installing two ceramic suction cups (SoilMoisture Equipment Corp., Santa Barbara, USA) per plot at 3–7 cm depth. All suction cups were located within the Oa horizon that dominated the organic layer. At each sampling event, we collected soil water by evacuating suction cups with a constant 400 hPa for about 16 h (overnight). In addition to the suction cups, we installed zero-tension lysimeters (8 × 8 cm plexiglass plates with a PE-net) at 5 cm soil depth. The sampling devices were installed at a fixed depth because space within the 1.1 m<sup>2</sup> plots was too limited to open pits for identifying diagnostic horizons. All lysimeters were connected to 1-1 glass bottles buried in the ground. After collection, soil water samples were stored in cooling boxes for transport to the institute for analysis.

# $CO_2$ -efflux from soils and its $\delta^{13}C$

Soil respiration was measured in the field with permanently installed PVC collars (10-cm ID and a height of 5 cm) and a LI-COR 6400-09 soil chamber connected to a LI-COR-820 portable system for data collection. One PVC collar per plot (total n = 40) was pressed to a depth of 2 cm into the organic layer in between dwarf shrubs in the middle of the plots. Soil respiration rates were estimated from increases in CO<sub>2</sub> concentrations with time after scrubbing the chamber air to ambient CO<sub>2</sub> levels. The pump rate through the system was kept small with 0.2 ml min<sup>-1</sup>. For <sup>13</sup>CO<sub>2</sub> measurements, we closed the chambers with PVC-lids at least 4 h after stopping the CO<sub>2</sub> enrichment to avoid contamination with <sup>13</sup>C-depleted CO<sub>2</sub>. Twenty to thirty minutes after closing the collars, we took gas samples by retrieving 15 ml of air with 20 ml syringe through a septum and by injecting the air in 12 ml preevacuated glass vials closed with an airtight rubber septum (volume of 12 ml, Exetainer gas testing vials, Labco Limited, High Wycombe, UK). The glass vials were evacuated with a vacuum of 800 hPa immediately before the sampling.

Plant shoot growth was measured in order to estimate carbon uptake and how the 1-year warming treatment affected C balance at the site (see calculations below). The length of all new shoots of both



tree species was measured during early autumn of 2006 and 2007. For the dominant dwarf shrubs *Vaccinium myrtillus*, *V. uliginosum* and *Empetrum hermaphroditum*, three measurements of each species per plot were used to estimate mean 2006 and 2007 shoot growth.

## Chemical analysis

All solution samples from the field were passed through 0.45-µm cellulose-acetate filters (Schleicher & Schuell, ME25) within 2 days of collection and then stored at 4°C until analysis. *Microbial biomass* was determined with the chloroform-fumigation-extraction method (Vance et al. 1987) using a soil:solution ratio of 1:5 for the extraction with 0.5 M K<sub>2</sub>SO<sub>4</sub>. *Concentrations* of dissolved organic C in soil extracts and waters were determined with a TOC/TN analyser (TOC-V Shimadzu Corp. Tokyo, Japan).

## Stable isotopes

The  $\delta^{13}$ C values of soil CO<sub>2</sub> were measured with a gasbench II linked to a mass spectrometer (Delta Plus XL, Thermo Finnigan, Bremen interfaced with a Delta-S Finnigan MAT, Bremen, Germany) after depressurising the vials with a needle (Joos et al. 2008). CO<sub>2</sub> concentrations of gas samples were calculated from the calibration line with standard gas samples of known CO<sub>2</sub> concentrations (340 and 5,015 ppm). Results of the C isotope analysis were expressed in  $\delta$  units (‰). The  $\delta^{13}$ C values were referenced to the Pee Dee Belemnite (PDB) standard.

#### Calculations and statistics

## Net plant C uptake

The warming effect on net C uptake by plants was roughly estimated by multiplying measured growth effects by estimates of plant biomass production. Biomass accumulation by trees was obtained by first estimating growth functions from measured tree height changes 0, 4, 6, 10, 15, 20, and 30 years after planting seedlings at the Stillberg site (Senn and Schönenberger 2001; P. Bebi and C. Rixen,

unpublished data). The fitted functions were then applied to the trees in the soil warming experiment. species-specific allometric regressions between height and total biomass (aboveground and coarse roots) based on 25 trees excavated at the study site (Bernoulli and Körner 1999) were used to calculate the net increase in tree biomass from 2006 to 2007. Biomass productivity of dominant dwarf shrubs in 2007 was similarly calculated from shoot length measurements, applying allometric relationships established from understory plots at the Stillberg site (n = 21) (M. Martin and S. Wipf, unpublished data). Fine root productivity for all plants combined, not included in the above calculations, was determined from ingrowth core data and <sup>13</sup>C measurements of fine roots (Handa et al. 2008). For both trees and dwarf shrubs, net C uptake by plants was calculated by multiplying biomass by

Temperature dependencies of soil respiration and DOC concentrations were estimated by the  $Q_{10}$  function:

$$R = R_{10} \times Q_{10}^{((T-10)/10)}. (1)$$

In which R is the measured soil respiration or DOC concentration,  $R_{10}$  is the simulated soil respiration or DOC concentration at 10°C,  $Q_{10}$  is the temperature sensitivity (over a range of 10°C), and T is the soil temperature. The  $R_{10}$  and  $Q_{10}$  were estimated by fitting measured data using the Levenberg–Marquard algorithm (Origin 7.0, OriginLab).

Annual soil  $CO_2$  effluxes were calculated from applying the fitted  $Q_{10}$  functions to measured mean daily soil temperatures for each of the plots.

#### Stable isotopes

The  $\delta^{13}$ C of soil-respired was calculated by a mixing model with the sampled  $CO_2$  from the soil chambers being composed of ambient  $CO_2$  and soil respired  $CO_2$  (Subke et al. 2004). The fraction of soil-respired 'new' C ( $f_{new}$ ) derived from the  $CO_2$  addition (being respired from the rhizosphere or litter) was calculated by relating the difference in  $^{13}$ C of respired  $CO_2$  between ambient and elevated  $CO_2$  to the difference in  $^{13}$ C in plant leaves (mean of tree needles and dwarf shrub leaves).



$$f_{\text{new}} = \frac{\left(\delta 13C_{\text{flux, pool, elevated}} - \delta 13C_{\text{flux, pool, ambient}}\right)}{\left(\delta 13C_{\text{plant, elevated}} - \delta 13C_{\text{plant, ambient}}\right)}$$
(2)

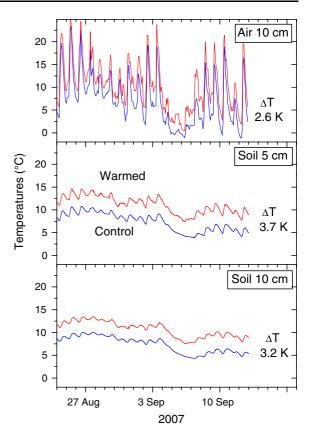
Statistics

Effects of CO<sub>2</sub> enrichment and warming on all measured parameters were tested by ANOVA using a full factorial split-plot model. Analyses were performed with R. Concentrations of DOC, DON, and in situ soil respiration were log transformed before the analysis. The warming effect was calculated by dividing warmed and control treatments in 2007 and relating this ratio to the one in the pre-warming year 2006. Standard errors were estimated by laws of error propagation.

#### Results

## Temperatures and moisture

The experimental warming at the soil surface resulted in a mean increase in soil temperatures by  $4.7 \pm 0.8$ ,  $3.7 \pm 0.2$  and  $3.2 \pm 0.2$  K at 3, 5, and 10 cm depth, respectively (Means  $\pm$  Standard error; Fig. 1). Air temperatures were increased by 4.3  $\pm$  1.3, 2.6  $\pm$  0.5 and  $0.9 \pm 0.1$  K at 5, 10 and 20 cm height above ground. No air warming effect was detected at tree canopy heights of 100 and 200 cm (data not shown). Diurnal temperature fluctuations were more pronounced at 5 than at 10 cm soil depth (Fig. 1), but did not differ between warmed and control plots. The relative warming effect was consistent throughout the snowfree period and did not change with weather or soil moisture conditions. Mean air humidity at 10 cm height was 90  $\pm$  1% in control plots and 81  $\pm$  2% in warmed plots. As a result of the warming, soil moisture decreased during the growing season (Fig. 2). In the late growing season 2008, volumetric water contents at 0 to 10 cm depths were approximately 20% lower in the warmed than in the control plots. Averaged across the growing season, the warming effect on volumetric soil water content was 15% (P < 0.05). Gravimetric water content in mid July was decreased by  $18 \pm 6\%$  due to the warming. The decline in soil moisture was significant when standardized to pre-season values. Elevated



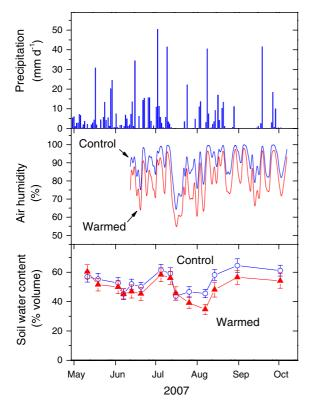
**Fig. 1** Effects of experimental warming at the soil surface on air and soil temperatures in late summer 2007. The *blue line* represents control plots, the *red* one warmed plots. Mean values of 8–10 plots per treatment (Color figure online)

CO<sub>2</sub> did not affect soil moisture, regardless of soil warming treatment.

#### Soil respiration and DOC leaching

Ambient temperatures 2004–2007.  $CO_2$  effluxes from soils and concentrations of DOC in Oa horizons at 5 cm depth differed in their dependence on soil temperature (Fig. 3). While soil respiration closely followed an Arrhenius-type relationship with temperature, DOC concentration correlated only weakly with temperature. Calculated  $Q_{10}$  for overall soil respiration was  $3.0 \pm 0.4$  ( $r^2 = 0.66$ ; P < 0.001) whereas that for DOC concentration was  $1.2 \pm 0.1$  ( $r^2 = 0.27$ ; P < 0.05). Frequent monitoring of  $CO_2$  effluxes throughout 2007 indicated lower respiration rates at a given temperature in the early than in the late growing season (Fig. 4).

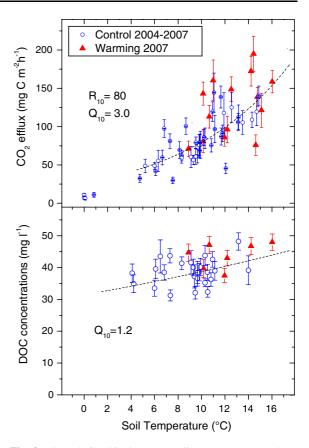




**Fig. 2** Effects of experimental soil warming on air humidity at 10 cm height and volumetric soil water contents at 0–10 cm depth in 2007. Air humidity values are means of nine plots, soil water content values are the means and standard error of 20 plots

## Responses to soil warming

In the pretreatment period 2004–2006, soil respiration rates differed by not more than 5% between control and warmed plots. During the 5-month growing season in 2007, soil warming by 4 K increased soil CO<sub>2</sub> effluxes by 30–100% with a mean increase of 45% (P < 0.05; Fig. 4). The warming effect on soil respiration did not change throughout the summer. In mid July, however, there was a short dry period during which experimental soil warming had negligible impacts on soil respiration. The temperature dependency of soil respiration was not affected by the soil warming. In the 2007 growing season, overall  $Q_{10}$ s were  $2.5 \pm 1.2$  at ambient temperatures and 2.6  $\pm$  0.8 in 4 K warmer soils. Soil warming increased soil respiration rates despite slightly negative effects on microbial biomass (not



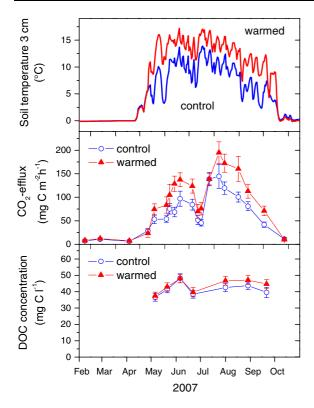
**Fig. 3** The relationship between soil temperatures at 5 cm depth and DOC concentrations and soil respiration rates. Means and standard errors of 20 plots

significant; Fig. 7), indicating that the warming stimulated the activity but not the quantity of soil microbes.

Applying the fitted  $Q_{10}$  functions to measured soil temperatures indicated that annual CO<sub>2</sub>-C effluxes were  $300 \pm 30$  g C m<sup>-2</sup> y<sup>-1</sup> (Mean  $\pm$  Standard error) in the pretreatment year 2006 and  $350 \pm 40$  g C m<sup>-2</sup> y<sup>-1</sup> in the control plots in 2007. The greater CO<sub>2</sub> effluxes in 2007 were related to a 1-month earlier snowmelt and, thus, to a substantially longer growing season than in the previous year. Experimental soil warming increased further annual soil respiration by  $120 \pm 40$  g C m<sup>-2</sup> y<sup>-1</sup>.

Compared to  $CO_2$  effluxes, DOC fluxes were much smaller with 20–35 g DOC m<sup>-2</sup> being leached from the organic layer (Hagedorn et al. 2008). Also, the effects of the 4 K soil warming on DOC concentrations sampled with suction cups at 5 cm depth in the



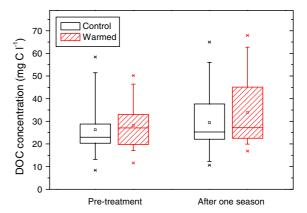


**Fig. 4** Effects of 4 K soil warming on soil respiration rates and DOC concentrations in the Oa horizon at 5 cm depth. Means and standard errors of 20 plots

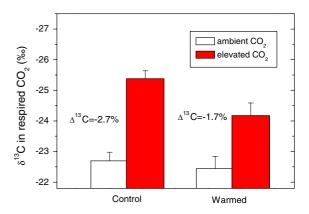
Oa horizons were much smaller than for soil respiration (Fig. 4). Concentrations of DOC were not increased before August, more than 2 months after the warming started, and even then the effect was not significant. In the late growing season, the maximal increase in DOC concentrations was  $10 \pm 10\%$ . The results of the zero-tension lysimeter study support these negligible warming effects on DOC concentrations (Fig. 5). In September 2007, after 4 months of soil warming, DOC concentrations at 5 cm depth were  $11 \pm 20\%$  higher in the warmed than in the unwarmed soils. However, the pre-warming difference of the same lysimeters was  $7 \pm 17\%$ .

## Soil warming effects on new and old SOM

The addition of 200 ppm<sub>v</sub>  $CO_2$  depleted in  $^{13}C$  (-29‰) allowed the tracing of recent plant-derived C in the plant and soil system. In 2007, the mean decline in  $^{13}C$  in leaves of trees and dwarf shrubs was  $-6.7 \pm 0.7\%$ . This isotopic signal was clearly



**Fig. 5** Effects of 4 K soil warming on DOC concentrations in leachates of zero-tension lysimeters at 5 cm depth. Means and standard errors of 40 plots



**Fig. 6** Effects of 4 K soil warming on  $\delta^{13}$ C values of soil-respired CO<sub>2</sub>. The CO<sub>2</sub> enrichment decreased air  $\delta^{13}$ C values by 6.7%. Means and standard errors of 10 plots

reflected in soil-respired CO<sub>2</sub> but was significantly smaller in the warmed than in the unwarmed soils (Fig. 6). Assuming a simple mixing model (equation 2) suggests that the contribution of new plant-derived C, either through rhizosphere respiration or through decomposing new litter, was approximately 40% in the unwarmed soils but only 25% in the warmed soils (averaged across seven sampling campaigns throughout the season). Multiplying these fractions of recent C with measured CO<sub>2</sub> effluxes suggests that the increased soil respiration rates from warmed soils were solely related to an accelerated mineralization of old soil carbon, while respiration rates from new plant-derived C remained constant. We might have underestimated the respiration losses from



root-derived C as the collars for measuring  $CO_2$  effluxes were placed in between dwarf shrubs and thus, at microsites with smaller root densities and since some roots might be supplied with plant-derived C from outside the plots. However, because  $CO_2$  effluxes were measured in the same way in both treatments, such potential underestimates would not influence the warming effect on respiration of new C. In addition, they would not affect respiration rates from old soil C.

### C uptake by plants

Soil warming for one season caused slight increases in shoot growth of trees (larch  $+17 \pm 34\%$ , pine  $12 \pm 32\%$ ) and dwarf shrubs ( $+14 \pm 12\%$ ), though no increases were statistically significant (Fig. 7). Regarding larch, total shoot growth per tree during 2007, the first season of warming, was on average only half of growth in the previous year due to damage from an early summer frost event. Our growth data allows a first rough extrapolation of growth data to net annual C uptake by plants: calculated growth rates indicated annual net C uptake rates of  $20\text{--}40 \text{ g C m}^{-2} \text{ y}^{-1}$  for the 32-year old treeline trees. Biomass calculations of dwarf shrubs suggested an annual shoot growth production of  $40\text{--}150 \text{ (mean} = 90) \text{ g C m}^{-2} \text{ y}^{-1}$  for the experimental plots

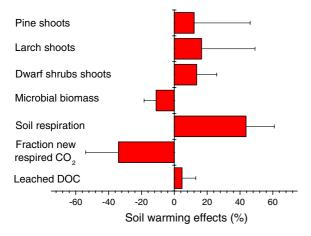


Fig. 7 Effects of the one-season soil warming by 4 K on shoot growths of pine, larch, and dwarf, on soil microbial biomass pool, on soil respiration rates, on fractions of new C (litter + roots) in soil-respired  $CO_2$ , and on mean DOC concentrations. The effect was calculated by relating warmed/control treatments to the pre-warming year 2006. Means and standard errors of 20 plots

(M. Martin and S. Wipf, unpublished data). Ingrowth core data and recovery of the added  $^{13}\text{C}\text{-depleted CO}_2$  in roots indicated a fine root production of 75 g C m $^{-2}$  y $^{-1}$  (Handa et al. 2008). In total, this yields a total net annual C uptake by the treeline vegetation of 200–250 g C m $^{-2}$  y $^{-1}$ . When we assume that overall plant C uptake responds similarly to warming as shoot growth, the warming-induced stimulation of net C uptake was between 20 and 40 g C m $^{-2}$  y $^{-1}$ . A more comprehensive study of growth responses, including belowground production and stem diameter increases, over a longer period are needed to validate this estimate.

#### Discussion

Contrasting response of C fluxes to warming

The experimental warming created temperature increases that were comparable with those experienced in the warm European summers of 2003 and 2006: in June and August 2003 and July 2006, temperature anomalies reached more than 6 K over major parts of Central Europe (Luterbacher et al. 2004; Rebetez et al. 2009). Our treatment resulted in a quite homogenous soil warming down to a soil depth of at least 10 cm where more than 90% of the roots (Handa et al. 2008) and most of the labile C in the organic layer are located (Bednorz et al. 2000). Warming also induced a decline in soil moisture by 15–20% (relative), which was comparable to the 10– 20% drier soils in our experiment during the heat wave of 2003 compared to other years (F. Hagedorn, unpublished data).

Our results showed distinctly different effects of experimental soil warming on C fluxes in the plant and soil system. In the soil, CO<sub>2</sub> efflux was closely linked to soil temperature and showed instantaneous responses to experimental warming as well as sustained stimulations over one growing season. In contrast, warming had little effect on DOC leaching with no immediate responses at the beginning of the warming treatment and an overall insignificant 5%-increase after one growing season.

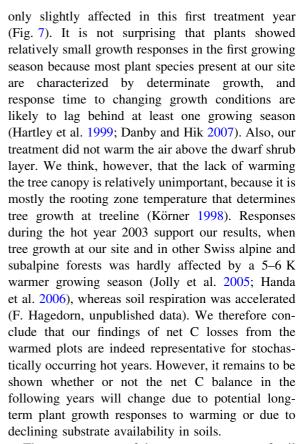
The strong temperature dependency of soil respiration at short and longer time scales is consistent with other field and lab studies (e.g., Kirschbaum 1995; Schindlbacher et al. 2009). It supports the



theoretically expected tight relationship between biochemical processes and temperature below critical temperatures as long as other factors such as moisture are not co-limiting (Davidson and Janssens 2006). In fact, the sustained temperature stimulation of soil respiration observed here across the whole season suggests that soil moisture was not an important colimiting factor at our study site with well-drained sandy soils and 1,100 mm of annually well-distributed rainfall. As a consequence, the 15%-decline in soil moisture induced by the warming did not significantly reduce the response of soil respiration except for a 2-week dry and hot period mid July 2007 (Fig. 4). Our field-based  $Q_{10}$  of soil respiration of 2.5–3 during the growing season agreed well with the  $Q_{10}$  of 2.5 estimated in a laboratory incubation of soils of the study site (Reichstein et al. 2000). The extrapolation of our soil respiration measurements using the fitted  $Q_{10}$  functions suggests that the 4 Kwarming increased the annual CO<sub>2</sub> efflux in 2007 by  $120 \text{ g CO}_2\text{-Cm}^{-2} \text{ y}^{-1}$  which is 40--50% higher than what was calculated for the control plots. In relative terms the increase in soil respiration we measured was similar to the initial responses to a 5 K warming in a montane forest in Austria (Schindlbacher et al. 2009), but higher than the 24–43% increase in boreal forests (Niinistö et al. 2004; Bronson et al. 2008) and the 20–35% increase in the temperate Harvard Forest (Melillo et al. 2002). However, since  $CO_2$  efflux rates at our alpine treeline site were smaller than those measured in the other forests with more moderate climates and longer growing seasons, the absolute increase in respired C due to soil warming was lower in our study. Niinistö et al. (2004) and Melillo et al. (2002) showed that the response of soil CO<sub>2</sub> efflux strongly declined after one, respectively 5 years of treatment very likely due to depletion in labile soil carbon. At the alpine treeline, however, we would expect longer lasting warming effects because the 5-20 cm thick organic layer stores particularly large amounts of SOM (4-20 kg C m<sup>-2</sup>), which is predominantly non-stabilized and readily decomposable (Reichstein et al. 2000).

Soil warming induces C losses

While C losses via soil respiration responded strongly to warming, ecosystem C gains by plant growth were



The consequences of the stronger response of soil CO<sub>2</sub> effluxes for the ecosystem net C balance depend on which one of the two major components of soil respiration was driving the increase in soil respiration. If the autotrophic component (i.e., plant roots) was stimulated, then the increase in soil respiration would simply mean a faster C cycling rate through the plant and soil system. A greater heterotrophic respiration, however, would signify an increased C loss from soil organic matter. The 13C tracing provided clear evidence for a stronger response of the heterotrophic component to the soil warming. The difference in  $\delta^{13}$ C of soil-respired CO<sub>2</sub> was reduced in the warmed plots (Fig. 6), indicating that the relative contribution of recent plant-derived C to soil respiration declined by about 40% (Fig. 7). Therefore, our results show that the 4 K soil warming particularly increased the mineralization of more than 7 year-old SOM and hence, the warming turned the treeline ecosystem into a C source rather than simply causing faster C cycling.

Our results allow a rough estimate of the initial net C losses by the soil warming.



Relating the small growth response of about 15% to net primary productivity of about 200-250 g C m<sup>-2</sup> y<sup>-1</sup> including roots (M. Martin and S. Wipf, unpublished data), being typical for closed alpine vegetation (Körner 2003), suggests that the warming-induced increase in plant C uptake amounted to  $30-40 \text{ g C m}^{-2} \text{ y}^{-1}$ . This is about one-third of the acceleration in soil CO2 efflux from warmed soils via respiration. A stronger warmingresponse of roots than shoots could have biased the estimated increase in plant C uptake. However, our data suggests that roots were rather less responsive because respiration rates of new C (largely from roots) were not affected by the warming. This conclusion is supported by decreasing root biomass in heated soils of a boreal forest (Bronson et al. 2008). In our study, the difference between increased SOM mineralization and plant C uptake indicates that soil warming increased net C losses by about 80- $110 \text{ g C m}^{-2} \text{ y}^{-1}$ , which corresponds closely to the net C losses of 100 g C m<sup>-2</sup> y<sup>-1</sup> in response to warming of a montane meadow in Colorado by 1.5 K (Saleska et al. 1999). However, in contrast to our study, their result was attributed to the indirect warming effect of declining soil moisture in the dry meadow receiving only 150 mm of summer precipitation. Drought conditions induced by their treatment dampened the increase in soil respiration but negatively affected plant C uptake, resulting in a net C loss in warmed plots. In comparison to the Colorado study, mean rainfall during the vegetation period is four times higher at our site and amounted to 550 mm even in the very dry summer of 2003. Soil moisture is not considered a limiting factor for plant growth in treeline systems of this region (Körner 2003), which is also supported by no measurable effects of the 2003 drought on tree growth (Handa et al. 2006). Moreover, soil moisture rarely limited soil respiration during our experiment, as indicated by the similar temperature dependency of respiration in warmed and control plots. Most other parts of the Alps receive even more precipitation than our site located in the relatively dry Inner Alps (Federal Office for Water and Geology 2001). We therefore expect increased C losses due to warming-induced acceleration in soil respiration at most alpine treeline sites as the frequency of hot and dry summers will likely increase during the next century (Stott et al. 2004).

## Negligible response of DOC leaching

Temperature apparently did not control leaching of DOC to the same extent as soil respiration. There was no immediate response of DOC concentration to increased temperature, a relatively week 10%increase after 2 months of experimental warming, and essentially no seasonal variation in response to differences in temperature. Because warming will decrease drainage, the absolute amount of DOC leached from the organic layer was very likely even less affected. A poor relationship between temperature and DOC leaching on a seasonal basis has been observed previously in field studies in temperate forests which was attributed to the stronger impact of water fluxes than temperature per se, or to seasonally changing DOC sources (Michalzik et al. 2001). In a preliminary warming test in 2006, we excluded water fluxes as a potential co-driver for DOC leaching by regularly irrigating soils, and found the same lack in response as in 2007 (F. Hagedorn, unpublished data). The impact of varying 'fresh' DOC inputs, also is considered to be negligible in our study, as we directly compared warmed with untreated soils. Despite the fact that we can largely exclude potential confounding factors, soil warming still had only negligible effects on DOC concentrations in the Oa horizons. At first glance, this seems surprising because DOC production is thought to be mediated by microbial activity (Christ and David 1996; Kalbitz et al. 2000) and thus, we would expect that DOC concentrations increase with increasing temperatures. One explanation for the apparent minor direct control by temperature could be that microbial-driven DOC generation rates are small compared to the total pool of leachable DOC. Consequently, the DOC pool might build-up over relatively long time periods, and any temperature-driven microbial effects would only be observable in the longer term. The increase in DOC leaching after 2 months of warming supports a delayed DOC response (Fig. 4), which is consistent with time-lags of about 2 months between DOC leaching and temperature observed in a seasonal monitoring study and in transplant experiments with soil cores (Fröberg et al. 2006; Harrison et al. 2008). However, our study suggests that other mechanisms must also have contributed because in late summer, after 4 months of soil warming and after substantial



amounts of DOC (10–15 g DOC m<sup>-2</sup>) had been leached, the warming effect on DOC leaching was still substantially smaller than the effect on soil respiration. Perhaps the production and consumption of DOC were tightly balanced, resulting in negligible net changes in DOC leaching. Laboratory studies by Marschner & Bredow (2002) with agricultural soils corroborate this mechanism; they show that contents of extractable DOC even decrease with rising temperatures due to the utilization of labile DOC by microorganisms.

#### Conclusion

Our results indicate that net C uptake by plants, soil respiration and DOC leaching in an alpine treeline ecosystem responded very differently to a 4 K temperature increase over one season. While soil respiration rates increased instantaneously with increased temperature, DOC leaching showed a delayed and much smaller response, probably due to a balancing out of DOC production and degradation. Tracing of <sup>13</sup>C depleted CO<sub>2</sub> added for 7 years showed that the accelerated CO<sub>2</sub> effluxes from warmed soils were not driven by increased mineralization of recent plant litter and root respiration but by mineralization from older soil organic matter. These soil C losses clearly exceeded the estimated C accumulation by plants, which showed little response to one growing season of soil warming. We conclude that soil warming being representative for hot but also drier years leads to C losses from alpine treeline ecosystems.

Acknowledgments We thank K. Wetter, A. Moser, M. Pohl, and R. Köchli for their field assistance, N. Hajar for measuring DOC concentrations. The research platform Stillberg was financed by Velux foundation and a French "ANR-biodiversité" grant (project "Qdiv" led by Paul Leadley). M. Martin was supported by the Swiss National Science Foundation (SNF; grant 315200-116861).

#### References

- Bednorz F, Reichstein M, Broll G et al (2000) Humus forms in the forest-alpine tundra ecotone at Stillberg (Dischmatal, Switzerland): spatial heterogeneity and classification. Arct Antarct Alp Res 32:21–29. doi:10.2307/1552406
- Bernoulli M, Körner C (1999) Dry matter allocation in treeline trees. Phyton 39:7–12

- Bronson DR, Gower ST, Tanner M et al (2008) Response of soil surface  $CO_2$  flux in a boreal forest to ecosystem warming. Glob Change Biol 14:856–867. doi:10.1111/j.1365-2486.2007.01508.x
- Christ MJ, David MB (1996) Temperature and moisture effects on the production of dissolved organic carbon in a Spodosol. Soil Biol Biochem 28:1191–1199. doi:10.1016/ 0038-0717(96)00120-4
- Ciais P, Reichstein M, Viovy N (2005) Europe-wide reduction in primary productivity caused by the heat and drought in 2003. Nature 437:529–533. doi:10.1038/nature03972
- Danby RK, Hik DS (2007) Responses of white spruce (*Piceea glauca*) to experimental warming at a subarctic alpine treeline. Glob Change Biol 13:437–451. doi:10.1111/j.1365-2486.2006.01302.x
- Davidson EA, Janssens IA (2006) Temperature sensitivity of soil carbon decomposition and feedbacks to climate change. Nature 440:165–173. doi:10.1038/nature04514
- Dormann CF, Woodin SJ (2002) Climate change in the Arctic: using plant functional types in a meta-analysis of field experiments. Funct Ecol 16:4–17. doi:10.1046/j.0269-8463. 2001.00596.x
- Federal Office for Water and Geology (2001) Hydrological atlas of Switzerland, 6th edn. Bern, Switzerland
- Fröberg M, Berggren M, Bergkvist B et al (2006) Concentration and fluxes of dissolved organic carbon (DOC) in three Norway spruce stands along a climatic gradient in Sweden. Biogeochem 77:1–23. doi:10.1007/s10533-004-0564-5
- Hagedorn F, van Hees PAW, Handa IT et al. (2008) Elevated atmospheric CO<sub>2</sub> fuels leaching of old dissolved organic matter at the alpine treeline. Glob Biogeochem Cycles 22:GB2004. doi:10.1029/2007GB003026
- Handa TI, Körner C, Hättenschwiler S (2006) Conifer stem growth at the altitudinal treeline in response to four years of CO<sub>2</sub> enrichment. Glob Change Biol 12:2417–2430. doi: 10.1111/j.1365-2486.2006.01258.x
- Handa TI, Hagedorn F, Hättenschwiler S (2008) No stimulation in root production in response to four years of in situ CO<sub>2</sub> enrichment at the Swiss treeline. Funct Ecol 22:348–358. doi:10.1111/j.1365-2435.2007.01372.x
- Harrison A, Taylor K, Scott A et al (2008) Potential effects climate change on DOC release from three different soil types on the Northern Pennines UK: examination using field manipulation experiments. Glob Change Biol 14:687–702. doi:10.1111/j.1365-2486.2007.01504.x
- Hartley AE, Neill C, Melillo JM et al (1999) Plant performance and soil nitrogen mineralization in response to simulated climate change in subarctic dwarf shrub heath. Oikos 86:331–343. doi:10.2307/3546450
- Hättenschwiler S, Handa IT, Egli L et al (2002) Atmospheric CO<sub>2</sub> enrichment of alpine treeline conifers. New Phytol 156:363–375. doi:10.1046/j.1469-8137.2002.00537.x
- Heimann M, Reichstein M (2008) Terrestrial ecosystem carbon dynamics and climate feedbacks. Nature 451:289–292. doi:10.1038/nature06591
- Högberg P, Nordgren A, Buchmann N et al (2001) Large-scale forest girdling shows that current photosynthesis drives soil respiration. Nature 411:789–792. doi:10.1038/35081058
- IPCC (2007) Climate change 2007: the physical science basis. In: Solomon S, Qin D, Manning M (eds) Contribution of



- working group I to the fourth assessment report of the intergovernmental panel on climate change. Cambridge University Press, Cambridge
- Jenny H (1926) Vegetations-Entwicklung und Bodenbnildung. Zweiter Teil: Die alpinen Böden. Denkschrift Schweizerischen Naturforschenden Ges 63:297–340
- Jolly WM, Dobbertin M, Zimmermann NE et al (2005) Divergent vegetation growth responses to the 2003 heat wave in the Swiss Alps. Geophys Res Lett 32:L18409. doi:10.1029/2005GL023252
- Joos O, Saurer M, Heim A, et al. (2008) Can we use the CO<sub>2</sub> concentrations determined by continuous-flow isotope ratio mass spectrometry from small samples for the Keeling plot approach? Comparison of infrared gas analyser and isotope ratio mass spectrometer measurements. Rapid Commun Mass Spectrom 22:4029–4034
- Kalbitz K, Solinger S, Park J-H et al (2000) Controls on the dynamics of dissolved organic carbon in soils: a review. Soil Sci 165:277–304. doi:10.1097/00010694-200004000-00001
- Kirschbaum MUF (1995) The temperature dependence of soil organic matter decomposition, and the effect of global warming on soil C storage. Soil Biol Biochem 27:753–760
- Körner C (1998) A re-assessment of high elevation treeline positions and their explanation. Oecologia 115:445–459. doi:10.1007/s004420050540
- Körner C (2003) Alpine plant life—functional plant ecology of high mountain ecosystems, 2nd edn. Springer, Heidelberg
- Kudo G, Suzuki S (2003) Warming effects on growth, production, and vegetation structure of alpine shrubs: a five-year experiment in northern Japan. Oecologia 135:280–287
- Luo Y, Shigiang W, Hui D et al (2001) Acclimatization of soil respiration to warming in a tall grass prairie. Nature 413:622–625. doi:10.1038/35098065
- Luterbacher J, Dietrich D, Xoplaki E et al (2004) European seasonal and annual temperature variability, trends, and extremes since 1500. Science 303:1499–1503. doi:10.1126/science.1093877
- Marschner B, Bredow A (2002) Temperature effects on release and ecologically relevant properties of dissolved organic carbon in sterilised and biologically active soil samples. Soil Biol Biochem 34:459–466
- Melillo JM, Steudler PA, Aber JD et al (2002) Soil warming and carbon-cycle feedbacks to the climate system. Science 298:2173–2176. doi:10.1126/science.1074153
- Michalzik B, Kalbitz K, Park J-H et al (2001) Fluxes and concentrations of dissolved organic carbon and nitrogen—a synthesis for temperate forests. Biogeochem 52:173–205. doi:10.1023/A:1006441620810
- Niinistö SM, Silvola J, Kellomäki S (2004) Soil CO<sub>2</sub> efflux in a boreal pine forest under atmospheric CO<sub>2</sub> enrichment and air warming. Glob Change Biol 10:1363–1376. doi: 10.1111/j.1365-2486.2004.00799.x
- Oberbauer S, Tweedie CE, Welker JM et al (2007) Tundra CO<sub>2</sub> fluxes in response to experimental warming across latitudinal and moisture gradients. Ecol Monogr 77:221–238. doi:10.1890/06-0649

- Oechel WC, Vourlitis GL, Hastings SL et al (1993) Acclimatization of ecosystem CO<sub>2</sub> exchange in the Alaskan Arctic in response to decadal climate warming. Nature 406:978–981. doi:10.1038/35023137
- Parsons AN, Welker JM, Wookey PA et al (1994) Growthresponses of 4 sub-arctic dwarf shrubs to simulated environmental change. J Ecol 82:307–318. doi:10.2307/ 2261298
- Rebetez M, Reinhard M (2008) Monthly air temperature trends in Switzerland 1901–2000 and 1975–2004. Theor Appl Climatol 91:27–34. doi:10.1007/s00704-007-0296-2
- Rebetez M, Doupont O, Giroud M (2009) An analysis of the July 2006 heatwave extent in Europe compared to the record year of 2003. Theor Appl Climatol 95:1–7. doi: 10.1007/s00704-007-0370-9
- Reichstein M, Bednorz F, Broll G et al (2000) Temperature dependence of carbon mineralization: conclusions from a long-term incubation of subalpine soil samples. Soil Biol Biochem 32:947–958. doi:10.1016/S0038-0717(00)00002-X
- Rustad LE, Campbell JL, Marion GM et al (2001) A metaanalysis of the response of soil respiration, net nitrogen mineralization, and aboveground plant growth to experimental ecosystem warming. Oecologia 126:543–562. doi: 10.1007/s004420000544
- Saleska SR, Harte J, Torn M (1999) The effect of experimental ecosystem warming on CO<sub>2</sub> fluxes in a montane meadow. Glob Change Biol 5:125–141. doi:10.1046/j.1365-2486. 1999.00216.x
- Schindlbacher A, Zechmeister-Boltenstern S, Jandl R (2009) Carbon losses due to soil warming: do autotrophic and heterotrophic soil respiration respond equally? Glob Change Biol 15:901–913. doi:10.1111/j.1365-2486.2008. 01757.x
- Senn J, Schönenberger W (2001) Zwanzig Jahre Versuchsaufforstung Stillberg: Überleben und Wachstum einer subalpinen Aufforstung in Abhängigkeit vom Standort. Schweiz Z Forstwes 152:226–246
- Shaver GR, Chapin FSIII, Gartner BL (1986) Factors limiting seasonal growth and peak biomass accumulation in *Eriophorum vaginatum* in Alaskan tussock tundra. J Ecol 74:257–278. doi:10.2307/2260362
- Sjögersten S, Turner BL, Mathieu N et al (2003) Soil organic matter biochemistry and potential susceptibility to climate change across the forest-tundra ecotone in the Fennoscandian mountains. Glob Change Biol 9:759–772. doi: 10.1046/j.1365-2486.2003.00598.x
- Stott PA, Stone DA, Allen MR (2004) Human contribution to the European heatwave of 2003. Nature 432:610–614. doi: 10.1038/nature03089
- Subke J-A, Hahn V, Battipaglia G et al (2004) Feedback interactions between needle litter decomposition and rhizosphere activity. Oecologia 139:551–559. doi:10.1007/s00442-004-1540-4
- Vance ED, Brookes PC, Jenkinson DS (1987) An extraction method for measuring soil microbial biomass C. Soil Biol Biochem 19:703–707. doi:10.1016/0038-0717(87)90052-6

