Short-and long term niche segregation and individual specialization of brown trout (*Salmo trutta*) in species poor Faroese lakes

Jakob Brodersen • Hilmar J. Malmquist • Frank Landkildehus • Torben L. Lauridsen • Susanne L. Amsinck • Rikke Bjerring • Martin Søndergaard • Liselotte S. Johansson • Kirsten S. Christoffersen • Erik Jeppesen

Received: 24 January 2011 / Accepted: 14 August 2011 / Published online: 16 September 2011 © Springer Science+Business Media B.V. 2011

Abstract Trophic niche divergence is considered to be a major process by which species coexistence is facilitated. When studying niche segregation in lake ecosystems, we tend to view the niche on a onedimensional pelagic-littoral axis. In reality, however, the niche use may be more complex and individual fidelity to a niche may be variable both between and within populations. In order to study this complexity,

J. Brodersen · F. Landkildehus · T. L. Lauridsen · S. L. Amsinck · R. Bjerring · M. Søndergaard · L. S. Johansson · E. Jeppesen Department of Bioscience, Aarhus University, Vejlsøvej 25, DK-8600 Silkeborg, Denmark

J. Brodersen Department of Biology/Aquatic Ecology, Lund University, 223 62 Lund, Sweden

H. J. Malmquist Natural History Museum of Kópavogur, Hamraborg 6a, IS-200 Kópavogur, Iceland

K. S. Christoffersen Freshwater Biological Laboratory, University of Copenhagen, Helsingørsgade 51, DK-3400 Hillerød, Denmark relative simple systems with few species are needed. In this paper, we study how competitor presence affects the resource use of brown trout (*Salmo trutta*) in 11 species-poor Faroese lakes by comparing relative abundance, stable isotope ratios and diet in multiple habitats. In the presence of three-spined sticklebacks (*Gasterosteus aculeatus*), a higher proportion of the trout population was found in the

E. Jeppesen Greenland Climate Research Centre (GCRC), Greenland Institute of Natural Resources, Nuuk, Greenland

E. Jeppesen The Sino-Danish Center for Education and Research (SDC), Beijing, China

Present Address: J. Brodersen (⊠) Department of Fish Ecology and Evolution, EAWAG Swiss Federal Institute of Aquatic Science and Technology, Center of Ecology, Evolution and Biochemistry, Seestrasse 79, CH-6047 Kastanienbaum, Switzerland e-mail: jakob.brodersen@eawag.ch

pelagic habitat, and trout in general relied on a more pelagic diet base as compared to trout living in allopatry or in sympatry with Arctic charr (Salvelinus alpinus). Diet analyses revealed, however, that niche-segregation may be more complex than described on a onedimensional pelagic-littoral axis. Trout from both littoral and offshore benthic habitats had in the presence of sticklebacks a less benthic diet as compared to trout living in allopatry or in sympatry with charr. Furthermore, we found individual habitat specialization between littoral/benthic and pelagic trout in deep lakes. Hence, our findings indicate that for trout populations interspecific competition can drive shifts in both habitat and niche use, but at the same time they illustrate the complexity of the ecological niche in freshwater ecosystems.

Keywords Niche complexity · Stable isotopes · Trout · Stickleback · Aquatic ecology · Faroe Islands

Introduction

A central, but much debated (e.g. Hubbell 2001; Chase and Leibold 2003) concept in ecological theory is the 'ecological niche'. Hutchinson (1957; 1959) originally defined the ecological niche as a hypervolume in an n-dimensional space with environmental variables as axes. However, empirical measurements of all potential dimensions will probably never be accomplished for any species occurring in a natural ecosystem (Chase and Leibold 2003). Ecologists are therefore challenged as they have to reduce the number of potential axes of resource specialization to a single or a few measurable axes. In lake ecosystems, the niche is often measured on a twodimensional scale with limnetic/pelagic and benthic/ littoral organisms as end points (e.g. Schluter and McPhail 1992; Svanbäck and Persson 2009), which conveniently can be determined by two end-member stable isotope analyses (Post 2002). However, when treating the niche as a one-dimensional variable, we may trade-off the ability to measure the complexity of reality for convenience. Also we might end up measuring habitat use rather than niche. These concepts of habitat and niche are highly entangled, which is likely due to the confusion of whether niche refers to aspects of environment or species (Chase and Leibold 2003). There are in that regard a large biological difference between how a species exploits a habitat and in which habitat a species forage.

However, it is not only important to recognize that each species has a certain niche, but also to acknowledge that each individual in a population may vary in its niche use, both compared to other individuals, but also temporally. The importance of individual phenotypic variation is generally recognized as the raw material on which evolution acts. Individual flexibility may enable adaptation to current conditions in the changing environment, and the sum of individual adaptations will shape the response of populations to variations in the environment, for instance changed competition or predation pressure. Competition may particularly affect niche use. In sympatry, ecologically similar species are expected to diverge in habitat use and/or diet, whereas in allopatry, species are expected to converge in their use of the same primary resources (MacArthur and Levins 1967; Schoener 1982; Tilman 1987).

In fishes, partitioning of resources by ecologically similar species has been well documented, in particular among Arctic charr (Salvelinus alpinus (L.)) and brown trout (Salmo trutta L.) in temperate lakes (Langeland et al. 1991; Jansen et al. 2002, Klemetsen et al. 2003; Jonsson et al. 2008). In sympatry, charr and trout populations usually utilize distinct habitat and prey resources. Generally, charr feed on zooplankton in offshore habitats, while trout utilize the littoral zone and feed on benthic invertebrates and surface arthropods (Langeland et al. 1991; Klemetsen et al. 2003; Jonsson et al. 2008). In allopatry, charr, but not trout, usually alter their use of resources and exploit the littoral zone to a greater extent. Therefore, trout are usually regarded the competitively superior, and shifts in charr habitat use are ascribed to trout forcing charr to use alternative resources (e.g. Klemetsen et al. 2003). While this pattern is well described in the literature, less is known about resource use by brown trout living in sympatry with fish species other than Arctic charr. An emerging question is whether more specialized littoral species may drive trout into a more pelagic resource use.

Undertaking field studies on competition and behavioral adaptations is difficult because the observed behavior is the sum of complex interactions, where each consumer displays dietary overlap with several other species (Tilman 1987; Hansson 1995). Therefore, species-poor ecosystems serve as valuable sites for the study of behavioral interactions and niche segregation. On the Faroe Islands, situated in the Mid-Atlantic, a total of seven freshwater fish species occur, but a maximum of four coexist in a single lake (Jeppesen et al. 2002a; unpubl. data). Most Faroese lakes host brown trout only, but in some lakes other fish species co-occur, usually only three-spined stickleback (*Gasterosteus aculeatus* L.).

A previous study of four Faroese lakes revealed that in the one lake with Arctic charr, Lake Leynavatn, brown trout relied more on benthic food than in the lakes without charr (Malmquist et al. 2002). Moreover, the density, somatic growth and condition factor of trout were lowest in Leynavatn (Malmquist et al. 2002). Stable isotope investigations supported the suggestion that interspecific competition between trout and charr was important in Leynavatn, with trout diet appearing to be of a more littoral origin (Jeppesen et al. 2002b). This study also indicated that the presence of threespined sticklebacks in other lakes may drive trout into a more pelagic feeding mode (Jeppesen et al. 2002b). However, in order to verify this theory, more comprehensive studies with more lakes are needed.

In this study we investigated the differences in habitat use and diet of brown trout in eleven species-poor Faroese lakes with notably different fish communities. Our aim was to determine if the habitat use and diet of trout were affected by fish community structure and other environmental variables such as lake depth, area, and nutrient status. We also examined the role of body size of trout in relation to diet and habitat as another metric of competitive interactions. We expected that the fundamental niche as described by diet and habitat of brown trout in lakes with only trout would differ from the realized niche described by diet and habitat use in lakes with presence of potential fish competitors, i.e. Arctic charr and three-spined sticklebacks.

Materials and methods

Study area

All sampling was carried out during July–August 2000 in 11 lakes located on the five largest Faroese islands (Fig. 1). The lakes included a wide range of areas (0.6–356 ha) and depths (max depth: 0.7–52 m)

(Table 1). Total phosphorous concentrations varied, with the highest nutrient levels occurring in Lake Vatnsnes which is used for rearing Atlantic salmon (Salmo salar L.) in cages. Brown trout is the most widespread freshwater fish species on the Faroe Islands and occurred in all the study lakes. Threespined stickleback (hereafter sticklebacks) were found in five and European eel (Anguilla anguilla L.) in four of the study lakes. Arctic charr, European flounder (Platichthys flesus (L.)) and Atlantic salmon occurred only in one study lake (salmon due to fish farming). As shown in Table 1, the lakes varied substantially in a number of physical, chemical and biological parameters, all of which can be hypothesized to influence trout ecology. Compared to analysis of very similar lake types, this will further enable us to evaluate the relative importance of competitor presence/ absence compared to other environmental factors. For further information on the characteristics of Faroese lakes, see Landkildehus et al. (2002).

Fish sampling

Fish were caught in multi-mesh sized gill nets (type NORDIC: 14 different mesh sizes ranging from 6.25-75 mm (Appelberg et al. 1995)), placed overnight. "Littoral nets" were set parallel to the shore at a depth of 1.5 m, offshore nets in the middle of the lake along the major length axis of the lake- either at the bottom, "offshore benthic net" and in lakes with a maximum depths > 8 m also in the mid pelagic (in half the depth of the epilimnion), "pelagic nets" (Jeppesen et al. 2001). The number of nets ranged between 4 and 9 per lake depending on area and depth, except in Mjavavatn, a small lake where only one mid-lake offshore benthic net was used. Catch per unit effort of trout (CPUE: #trout net⁻¹ h⁻¹) was used as a measure for relative fish density, both for each habitat within a lake and as an average for all nets per lake. Each fish was measured (fork length) to the nearest mm and weighed to the nearest 0.1 g. Based on individual fish weights, we further calculated trout biomass per unit of effort (BPUE).

Brown trout stomachs were removed after capture and stored individually in 96% ethanol. Brown trout, Arctic charr and sticklebacks were frozen individually for stable isotope analysis. Although sticklebacks were often caught in gill nets, we additionally sampled the lakes with fyke nets and shoreline netting

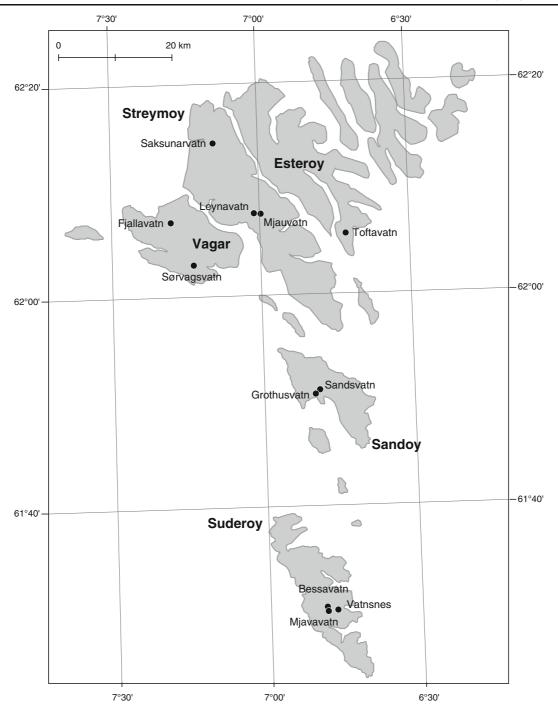


Fig. 1 Geographical location of the eleven Faroese study lakes

to validate presence/absence of sticklebacks. In Sandsvatn, Sørvágsvatn and Toftavatn, sticklebacks sampled with fyke nets were additionally used for stable isotope analyses. Stomach content analysis

Stomach contents of 165 trout (7.5-39.5 cm) were enumerated and identified to the lowest taxonomic

Table 1 Characteristics of the 11 Faroese study lakes. Chlorophyll data are from Amsinck et al. (2006). A=lake area (ha); P_{tot}=total phosphorus ($\mu g l^{-1}$), Z_m=maximum depth (m); S=Secchi depth (m), Chl *a*=chlorophyll *a* ($\mu g l^{-1}$); Zoo= crustacean zooplankton (# l^{-1}). CPUE data refer to average

number caught per net per hour. Fish fauna: T: Brown trout; TS: Three-spined stickleback; C: Arctic Charr; E: Eel; S: Atlantic Salmon and F: Flounder. *In Sørvágsvatn, no sticklebacks were caught in gill nets, some individuals being caught in fyke nets

Lake	А	Z _m	P _{tot}	S	Chl a	Zoo	CPUE _T	CPUE _{TS}	CPUE _C	CPUE _S	$CPUE_F$	Fish fauna
Mjávavatn	0.6	0.8	19	0.8	1.81	0.0	0.50	0	0	0	0	Т
Bessavatn	5.4	2.0	30	2.0	1.98	54.0	0.22	0	0	0	0	Т
Saksunarvatn	8.1	16.0	6	8.8	1.13	53.2	0.35	0	0	0	0	Т&Е
Mjáuvøtn	3.1	5.7	15.2	4.3	1.76	175.5	1.83	0	0	0	0	Т
Leynavatn	18.0	32.5	3.4	10.0	1.23	21.7	0.51	0	1.06	0	0	Т & С
Vatnsnes	14.7	9.5	76	1.7	25.17	42.5	0.22	0	0	0.04	0	T & S
Sandsvatn	79.7	2.4	43	2.4	1.05	85.6	0.38	0.02	0	0	1.02	T, TS, F & E
Gróthúsvatn	13.4	0.7	35	0.7	1.03	22.8	0.69	0.01	0	0	0	T, TS & E
Sørvágsvatn	356.0	52.0	5.2	12.5	0.72	5.2	0.36	0*	0	0	0	T & TS
Toftavatn	52.2	17.5	10.8	5.8	0.98	25.6	0.21	0.03	0	0	0	T, TS & E
Fjallavatn	101.9	46.6	3	14.0	0.46	4.8	0.56	0.02	0	0	0	T & TS

level possible. For each lake a maximum of eight fish, representing all sizes if possible, was selected randomly from the fish caught in each of the three habitats sampled: the littoral, the pelagic and the midlake offshore benthic nets defined above.

Stomach contents were identified and counted using a dissection microscope. Food items were identified to group (Hirudinea, Hydracarina, Turbellaria and Diptera other than mentioned below), order (Coleoptera, Heteroptera, Trichoptera and Ostracoda, Copepoda), family (Tipulidae), subfamily (Chironominae, Orthocladinae, Tanypodinae), genus (Gammarus, Lymnaea, Pisidium, Daphnia, Alona, Eurycercus, Acroperus, Bosmina, Holopedium and Chydorus) or species level (Gasterosterus aculeatus). Insects were furthermore categorized as larvae, pupae or adults.

Stable isotope analysis

To compare the relative contribution of pelagic and littoral components to the diet, and to determine the trophic level of the diet of trout and stickleback, we performed analyses of the stable carbon and nitrogen isotope content. Approximately 5–8 mg (wet weight) of white dorsal muscle was extracted from each fish. During sorting, all samples were kept at room temperature for as short a time as possible, after which they were frozen again before being lyophi-

lized. Lyophilized samples were homogenized and packed into tin capsules (4×6 mm). The samples were analyzed for δ^{13} C and δ^{15} N isotopes using a PDZ Europa ANCA-GSL elemental analyzer interfaced to a PDZ Europa 20–20 isotope ratio mass spectrometer at the UC Davis Stable Isotope Facility, USA. Since lipid corrected values showed little deviation from original values ($\Delta\delta^{13}$ C; average=0.10; SD=0.31) due to relatively low C:N-ratios (average=3.46; SD= 0.31), indicating a relatively low lipid content (Post et al. 2007), we used original δ^{13} C-values rather than lipid corrected ones.

Average δ^{13} C-values for littoral invertebrates (chironomidae, *Lymnaea sp., Eurycercus sp., Gammarus sp., Haliplus spp., Helopdella spp., Hydracarina spp.,* Limnephilidae, Phryganeidae sp., Polycentropus, Tipulidae) and periphyton scraped of stones collected in the littoral zone were used as littoral δ^{13} C-baseline. Since large mussels were not found, and collected *Pisidium sp.* turned out to yield unrealistic baselines, we used zooplankton as the pelagic baseline. The relative contribution of pelagic resources in diet was calculated from the 2-end-member-mixing model (Post 2002):

$$\dot{\alpha} = (\delta^{13}C_{sc} - \delta^{13}C_{base2})/(\delta^{13}C_{base1} - \delta^{13}C_{base2})$$

where $\dot{\alpha}$ is the proportion of carbon obtained from the base of food web 1 and $\delta^{13}C_{sc}$ is the stable isotope ratio of the secondary consumer. Our two-end-members were

the bases of the pelagic and littoral food webs (base1 and base2, respectively) $\dot{\alpha}$ was constrained to be between 0 and 1. Since $\delta^{15}N$ values were solely used for within-lake comparisons, baseline values were not needed for $\delta^{15}N$.

Environmental variables

Depth integrated samples of zooplankton were taken at a mid-lake station with a modified Patalas sampler (3.3 L). Zooplankton was identified under a stereo microscope and counted in the lab (for more details, see Amsinck et al. 2006). Total phosphorous was measured as described by Jensen et al. (2002) and chlorophyll a was determined according to Christoffersen et al. (2002). These samples were taken simultaneously with the fish samples.

Data treatment and statistical analysis

To test for possible effects of environmental variables (lake area, Z_{max} , Chl *a*, P_{tot} zooplankton density and presence of charr and stickleback) on the density (CPUE) and biomass (BPUE) of trout, we used multiple analysis of variance (MANCOVA, Wilks Lambda).

For statistical analysis, food items were divided into the following groups: zooplankton (Daphnia, Bosmina, Holopedium, Chydorus and Copepoda), benthic cladocerans (Eurycercus, Alona and Acroperus), chironomid larvae (larvae of Chironomidae), insect pupae (pupae of Chironomidae, Trichoptera, and other flies), emerged insects (emerged insects of Chironomidae, Trichoptera, Tipulidae, other flies and terrestrial insects), and benthic macroinvertebrates (Hirudinea, Pisidium, Lymnaea, Hydracarina, Gammarus, Trichoptera larvae, Coleoptera larvae and adults, Turbellaria and Heteroptera). This resulted in six different diet groups. For each group we calculated the proportion of the total diet as the number of food items in the given group divided by the total number of food items in the stomach. The effect of stickleback presence on trout diet was tested with a nested MANCOVA (Wilk's lambda; lake nested under the presence/absence of sticklebacks) on arcsine transformed data with the individual fish length as a covariate. Differences in ά-values between lake types were tested with a nested ANOVA. Lakes were in both cases treated as fixed rather than random factors, since stickleback presence was not randomly assigned to the different lakes, but is expected to be fixed for each lake, i.e. a lake with sticklebacks is assumed to host sticklebacks at every revisit (see discussion in Bennington and Thayne 1994 and Domenici et al. 2008). This complies with common practice when analyzing effects of predator presence in different lakes (e.g. Reznick and Endler 1982; Reznick 1989; Leips and Travis 1999; Kelly et al. 2000; Jennions and Telford 2002; Langerhans et al. 2004; Domenici et al. 2008).

To test for the relative importance of environmental variables, including presence/absence of stickleback competitors, on the stomach composition of trout, we used ordination analysis. Canonical Correspondence Analysis (CCA) was performed due to a high gradient length of axis 1 in Detrended Canonical Analysis (3.029 standard units). Seven environmental variables (lake area, maximum depth, total phosphorous, chlorophyll a content, zooplankton density, density of trout (catch per unit effort) and presence-absence data on sticklebacks) were included in the CCA. To explore the relative importance of the 7 environmental variables these were run as sole environmental variables in CCA analyses. The larger the ratio between the eigenvalue of CCA axis 1 (λ 1) and CCA axis 2 (λ 2) the more variation explained by the single environmental variable. 'Species' data were arcsine-transformed stomach content data, i.e. the proportion of each diet group (based on the average values of stomach content for each lake), whereas environmental variables were log transformed with the exception of presence-absence of sticklebacks. 'Species' occurring only in one lake were excluded from the analysis. For the CCA, the benthic macroinvertebrate group was split into individual taxa (see above).

Sticklebacks may act both as competitors and as prey for trout. Since piscivorous trout are known to prey more heavily on sticklebacks than on trout, fish will likely be a more frequent diet item in the presence of sticklebacks as a consequence of prey availability rather than competition. Thus, when fish occurred in the diet of trout they were excluded from the analysis to avoid a false positive result of competition. Furthermore, we excluded the largest trout caught (> 40 cm; N=5) from the diet and isotopic analyses, since they were likely to be obligate piscivores. These trout had little or nothing in their stomachs.

Results

Fish abundance, habitat distribution and population demography

Catch per unit effort of trout (CPUE; Fig. 2) ranged between 0.02 trout hour⁻¹ net⁻¹ (Vatnsnes, pelagial nets) and 2.00 trout hour⁻¹ net⁻¹ (Mjauvötn, littoral nets). In all lakes but Leynavatn and Sandsvatn, brown trout was the most abundant fish species in the catches of all three habitats sampled. Arctic charr occurred only in Leynavatn where it dominated the catch in the offshore benthic and pelagic habitats. European flounder was found only in Sandsvatn, where it dominated the catch in both habitats sampled (littoral and offshore benthic). Threespined sticklebacks were caught in five of the 11 lakes sampled (Table 1). In the six deepest lakes, where pelagic nets were used, the number of trout caught in pelagic nets relative to the total number of trout caught was significantly higher in lakes with sticklebacks (10.7-45.6%) than in lakes without

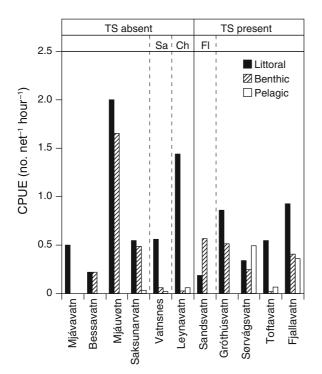


Fig. 2 Catch per unit effort (CPUE: # trout net⁻¹ h⁻¹) of brown trout in three different habitats, i.e. littoral, pelagic and offshore benthic, in eleven Faroese lakes with contrasting fish assemblages (TS: three-spined stickleback present; Sa: Atlantic salmon present; Ch: Arctic charr present; Fl: flounder present)

sticklebacks (2.9–3.8%) (Mann–Whitney *U*-test, Z=-1.96; p=0.05). Neither the density (CPUE) nor the biomass (BPUE) of trout in the lakes was related to any of the environmental variables, including presence of competitors (MANCOVA; Wilks Lambda; p>0.05 for all). The size of trout varied highly significantly between the lakes (Kruskal-Wallis test; χ^2 =154.6; p<0.001; Fig. 3); the difference was, however, not related to any of the environmental variables, including presence of other species.

Long term resource use: Stable isotope analyses

Trout in lakes with sticklebacks were found to have significantly higher $\dot{\alpha}$ -values, indicating a relatively higher dependence on pelagic resources than trout from lakes without sticklebacks (nested ANOVA; F= 50.4; p<0.001; Fig. 4). The $\dot{\alpha}$ -values were generally habitat-dependent (Two-way ANOVA, lake random factor; F=7.40; p<0.001), with pelagic trout having a

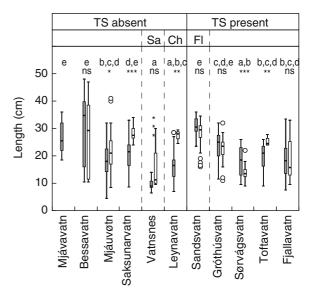


Fig. 3 Length distribution of brown trout from 11 Faroese lakes with contrasting fish assemblages (TS: three-spined stickleback present; Sa: Atlantic salmon present; Ch: Arctic charr present; Fl: flounder present). *Grey bars* denote fish caught in the littoral zone, open bars denote fish caught offshore in pelagic or benthic nets (see text). Boxes represent the interquartile range (containing 50% of values), lines across boxes indicate medians, and whiskers extend to the highest and lowest values, excluding statistical outliers (*circles*) and extreme values (*vertical asterisks*). Letters above bars show results of a non-habitat specific post hoc test for between-lake differences and asterisks indicate significant size difference between habitats

more pelagic isotopic signature (higher α -values) compared to both littoral and off-shore benthic caught trout (Tukey post hoc test; p < 0.001 for pelagic against both littoral and off-shore benthic trout). Littoral and off-shore benthic trout were not found to have different isotopic signatures (Tukey post hoc test; p=0.146). This pattern was consistent to all deep lakes, i.e. lakes where pelagic nets were used, with pelagic caught trout on average having a more pelagic signal than both littoral and off-shore benthic caught trout.

In all three lakes with a sufficient number of sticklebacks caught to allow statistical analyses, trout had significantly more pelagic isotopic signals, i.e. higher $\dot{\alpha}$ -values, than sticklebacks (ANOVA; *F*>6.1 for all; *p*<0.027 for all; Fig. 4). In the one lake containing charr, trout had a significantly more littoral isotopic signal, i.e. lower

ά-values, than charr (ANOVA; F=68.7; p<0.001), whereas there was no difference between trout and salmon in the one lake containing salmon (ANOVA; F=0.151; p=0.70).

The level of δ^{15} N-value in Sandsvatn differed significantly between sticklebacks (average±SD; 4.4± 0.42) and trout (4.0±0.54) relative to length (ANCOVA; *F*=15.59; *p*=0.001), sticklebacks having a higher δ^{15} N-value compared to small trout. In Sørvágsvatn, there was no effect of length and no significant difference between δ^{15} N-value of trout (5.1±1.2) and sticklebacks (5.0±0.88) (ANCOVA; *F*=0.142; *p*=0.709), and in Toftavatn, sticklebacks (5.4±0.34) had a significantly higher δ^{15} N-value than trout (3.7±3.6) (ANCOVA; *F*=22.54; *p*<0.001). Hence, the δ^{15} N-values of sticklebacks were in none of the lakes lower than the δ^{15} N-values recorded for similar sized trout.

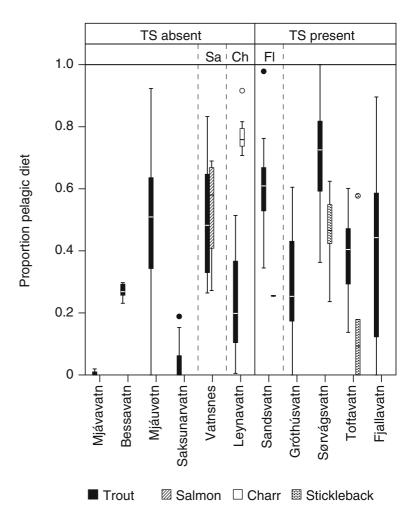


Fig. 4 Relative contribution of pelagic resources ($\dot{\alpha}$) calculated from relative content of δ^{13} C (see text) in trout, sticklebacks, charr and salmon from eleven Faroese lakes with contrasting fish community composition

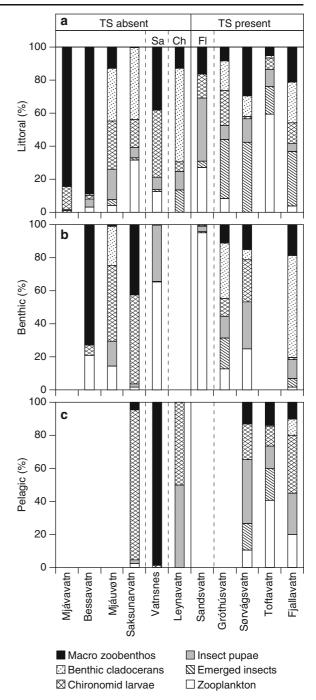
Short term resource use: direct diet observations

We found substantial variation in the stomach contents of trout between lakes and within lakes (Fig. 5). The presence of sticklebacks significantly affected the diet of trout caught in the littoral zone (MANCOVA (lake nested under the presence or absence of sticklebacks); Wilks' lambda=7.982; p < 0.001). In particular, there were significant differences in the proportion of emerged insects and benthic macroinvertebrates in the trout diet, the former being higher and the latter lower in the presence of sticklebacks. Although only marginally significant, also the share of benthic cladocerans and insect pupae in the stomach of trout tended to differ depending on stickleback presence (Table 2). However, individual fish length, used as a co-variate in the analysis, was not found to have any effect on trout diet (Wilks' lambda=0.626; p=0.709).

The diet of trout in the offshore benthic habitat was significantly affected by the presence of sticklebacks (MANCOVA (lake nested under the presence or absence of sticklebacks); Wilks' lambda=4.248; p=0.002), but not by individual fish length (MANCOVA; Wilks' lambda=0.807; p=0.132). Tests of between subject effects (Table 2) show that benthic trout from stickleback-containing lakes fed significantly more on emerged insects and benthic cladocerans and less on chironomid larvae and benthic macroinvertebrates.

In both the littoral and the offshore benthic habitats, there were significant lake effects on trout diet (MANCOVA; littoral: Wilks' lambda=3.259; p < 0.001; benthic: Wilks lambda=6.259; p < 0.001). This difference was evident for all diet groups (p < 0.05 for all; Table 2). An effect of stickleback presence on the diet of pelagic trout could not be traced, since few pelagic trout were caught in lakes without sticklebacks.

Excluding the effect of habitats, the multivariate CCA showed that lake area and the presence of



sticklebacks explained most of the between-lake variation in the stomach contents of trout (Table 3). These variables were, however, significantly correlated (Mann–Whitney *U*-test; p=0.018), which is also seen from the ordination including all 7 environmental variables (Fig. 6). The ordination (Fig. 6) showed

Fig. 5 Relative proportion by number of food items in the stomach of brown trout from three different habitats of eleven Faroese lakes. Taxa were grouped into zooplankton (*Daphnia*, *Bosmina*, *Holopedium*, *Chydorus* and Copepoda), benthic cladocerans (*Eurycercus*, *Alona* and *Acroperus*), chironomid larvae (larvae of Chironomidae), insect pupae (pupae of Chironomidae, Trichoptera, and other flies) and emerged insects (emerged insects of Chironomidae, Trichoptera, Trichoptera, Tipulidea, other flies and terrestrial insects), and other benthic macroinvertebrates (Hirudinea, *Pisidium*, *Lymnaea*, Hydracarina, *Gammarus*, Trichoptera larvae, Coleoptera larvae and adult Turbellaria, and Heteroptera)

Environ Biol Fish (2012) 93:305-318

 Table 2
 Presence/absence of stickleback (TS presence) and lake effects on diet numerical composition of brown trout in the littoral and the offshore benthic zones. Both TS presence and lake effects were tested with nested MANCOVA (lake nested
 under stickleback presence/absence with fish length as a covariate, see text). Values in the table refer to subsequent 'between-subjects effects' tests. Length is not included in the tables as it was not significant in any of the habitats

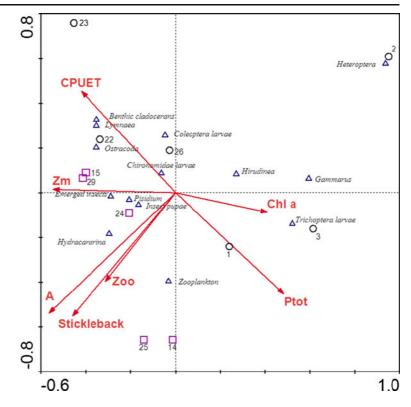
	Diet group	Type III ssq	d.f.	mean square	F	р
Littoral						
TS presence	Zooplankton	.305	1	.305	2.420	.124
	Chironomid larvae	.160	1	.160	2.077	.154
	Benthic cladocerans	.373	1	.373	3.941	.051
	Insect pupae	.157	1	.157	3.085	.084
	Emerged insects	1.344	1	1.344	20.120	< .001
	Benth. macroinvert.	2.244	1	2.244	21.027	< .001
Lake effects (TS presence)	Zooplankton	3.659	9	.407	3.223	.003
	Chironomid larvae	1.439	9	.160	2.070	.044
	Benthic cladocerans	3.509	9	.390	4.115	< .001
	Insect pupae	1.063	9	.118	2.314	.025
	Emerged insects	1.245	9	.138	2.071	.044
	Benth. macroinvert.	8.796	9	.977	9.157	< .001
Benthic						
TS presence	Zooplankton	.130	1	.130	1.094	.301
	Chironomid larvae	.417	1	.417	5.976	.018
	Benthic cladocerans	.647	1	.647	7.616	.008
	Insect pupae	.003	1	.003	.050	.824
	Emerged insects	.052	1	.052	6.955	.011
	Benth. macroinvert.	.707	1	.707	6.543	.014
Lake effects (TS presence)	Zooplankton	11.519	6	1.920	16.121	< .001
	Chironomid larvae	2.128	6	.355	5.081	< .001
	Benthic cladocerans	3.346	6	.558	6.568	< .001
	Insect pupae	1.283	6	.214	3.085	.012
	Emerged insects	.195	6	.033	4.384	.001
	Benth. macroinvert.	5.405	6	.901	8.333	< .001

that stickleback presence was related to relatively high proportions of zooplankton and insects (pupae and emerged) as well as *Pisidium* and Hydracarina in the trout diet, whereas food items such as Heteroptera, Hirudinea, *Gammarus* and Trichoptera were mainly found in trout stomachs from stickleback-free lakes. In the charr-containing lake, zooplankton did not occur in the trout stomach contents.

Table 3 Resultsfrom CCA's including onlyone variable at the time.Variables sorted bydecreasing importancefor the between-lake varia-tion. '% explained' denotesthe total percentageexplained of thebetween-lake variation (nocovariation included)

Environmental variable	CCA $\lambda 1/CCA \lambda 2$	λ1	% explained	F-ratio	P-value
Lake area	0.629	0.302	21.0	2.391	0.039
Stickleback presence	0.533	0.276	19.2	2.136	0.047
Zmax	0.444	0.198	13.8	1.436	0.198
Ptot	0.433	0.228	15.9	1.696	0.143
Trout CPUE	0.370	0.199	13.8	1.450	0.233
Zooplankton biomass	0.326	0.181	12.6	1.292	0.246
Chlorophyll a	0.283	0.147	10.2	1.022	0.382

Fig. 6 Canonical correspondence analysis (CCA) plot of brown trout stomach content (arcsine transformed relative proportions) and 7 environmental variables (abbreviations see Table 1). CCA axis 1 and 2 explain 41% and 23% of the variation, respectively. Species variables: *triangles*, environmental variables: *arrows*, lakes: *circles*: lakes without stickleback, *squares*: lakes with stickleback



Discussion

The interactions between species drive individuals to change their use of resources, leading to an apparent altered niche use of populations (Bolnick et al. 2007). Jeppesen and co-workers (2002b) suggested that competition from three-spined sticklebacks could modify the relative use of pelagic and littoral resources in trout. In this study, we confirm this suggestion with results both from relative distribution, stable isotope analyses and direct diet observations. We also found evidence that trout in some lakes, besides the general effect of competitors on the populations relative pelagic/littoral resource use, individually specialized in habitat usage. While the competitors appeared to affect trout at population level, the individual specialization in habitat use seems to be dependent on habitat availability, i.e. the availability of the pelagic habitat.

However, our results also suggest that by treating the niche as a one-dimensional pelagic-littoral variable, we might miss the larger picture. The observed diet differences show that both littoral and off-shore benthic trout in the presence of sticklebacks would feed more on emerged insects and less on benthic macroinvertebrates, and in off-shore habitats also less on chironomid larvae. Such a difference in diet, being short or long term, would require different hunting modes and microhabitat use, with emerged insects caught on the surface and benthic macroinvertebrates and chironomid larvae caught on the bottom substrate, even though the different prey types, at least in the littoral habitat, may be relatively close to each other. Such a specialization would be difficult to trace in the isotopic signature, since most of the emerged insects in the diet were of aquatic origin and hence belonged to either the chironomid larvae or benthic macroinvertebrate diet group at an earlier life stage.

Although foraging in the littoral habitat may, particularly in shallow lakes, be more profitable than in offshore habitats, for example due to greater abundance of large, energetically rewarding food items, this may not apply to all lake types. Especially in deep lakes, the relative importance of the pelagic zone in terms of food availability may be greater than in the littoral zone (e.g. Gasith 1991; Jeppesen et al. 1997; Horppila et al. 2000; Vadeboncoeur et al. 2002).

Interestingly, however, it appears that the relative dependency of the pelagic habitat is more related to the presence of competitors than to physical lake characteristics. Specifically, our multivariate analysis (Fig. 6) suggests that trout in lakes with sticklebacks utilize more open-water food items, such as zooplankton, emerged insects and insect pupae as compared to lakes without sticklebacks, where they feed more on bottom-associated food items, such as benthic cladocerans and benthic macroinvertebrates. Since sticklebacks were generally found in the larger, albeit not deeper, lakes, it was in principle not possible from the CCA analysis to determine whether the difference in diet between lakes was due to competitor presence or lake area. Whereas lake depth and/or volume are known to have a number of effects on lake ecosystems, such as periphyton vs. phytoplankton contribution to primary production (Vadeboncoeur et al. 2003; Vadeboncoeur et al. 2008), zooplankton community structure (Amsinck et al. 2006), fish population structure (Riget et al. 2000), fish assemblages (Mehner et al. 2007), top-down control (Jeppesen et al. 2003), ecological effects of lake area appear to be rather weak (e.g. Søndergaard et al. 2005). Since neither lake depth nor lake volume were related to stickleback presence or trout diet, we see it as more likely that the observed diet differences between lakes are related to competitor presence rather than to lake area. Assuming that charr is a more effective zooplanktivore than trout, due to its evolved behavioral and morphological traits (e.g. Malmquist 1992; Forseth et al. 2003; Klemetsen et al. 2003), charr may be a strong competitor in large, deep lakes where the pelagic niche is prominent, as in deep Leynavatn. Indirect evidence for this is also provided by large, deep Lake Takvatn, Norway, where an increase in the density of brown trout was attributed to competitive release followed by a decrease in the density of Arctic charr (Klemetsen et al. 2002; Amundsen et al. 2007).

As with many other species, two individual trout will never exploit their resources in an exactly similar fashion. This may be due to stochastic differences in encounter rate with different prey types or it may be due to individual specialization. By analyzing direct diet observations, it is rarely possible to distinguish between random differences in diet and actual individual specialization, even when comparing fish from different habitats, as the stomach content of any individual will be dependent on the habitat in which it most recently foraged, which will often be the same as the habitat in which the fish was caught. However, stable isotope analysis provides a longer time average of littoral/pelagic dependency, which reduces the influence of stochastic prev encounter, and can therefore be used to describe individual specialization more accurately. It is noteworthy that pelagic-caught trout, in the deepest Faroese lakes, where we also conducted sampling with pelagic gill nets, differed in isotopic signal from trout caught both in the littoral and the off-shore benthic area, especially since offshore benthic invertebrates often have a more pelagic signal than littoral benthic invertebrates (e.g. Hershey et al. 2006), as has been observed in the Faroese lakes (E. Jeppesen and J. Brodersen unpubl. data). If individual fish showed fidelity to all habitats, we would have expected to see pelagic and off-shore benthic trout to differ in isotopic signature from littoral trout. However, it appears that intrapopulation specialization occurs along a pelagicbenthic gradient, where the latter includes both the littoral and the off-shore benthic habitats.

In six out of the seven deepest Faroese lakes brown trout tended to be smaller in the littoral habitat than in the off-shore benthic and pelagic habitats. Such a pattern has been observed for trout in other relatively deep lakes (e.g. Klemetsen et al. 2003; Saksgård and Hesthagen 2004) and may be explained by the greater structural complexity of the littoral zone, offering better refuge to small fish (Werner and Gilliam 1984). In general, brown trout often display ontogenetic diet shifts, switching from relatively small invertebrate food items to large items such as sticklebacks and other fish species (L'Abée-Lund et al. 1992, 2002; Kahilainen and Lehtonen 2002; Klemetsen et al. 2003). However, the habitat specific diet of the Faroese trout was not related to size, suggesting that ontogenetic changes occur in habitat choice, but not in habitat specific diet.

In conclusion, brown trout in Faroese lakes should be regarded as a generalist species (MacArthur and Levins 1967), potentially facing competition from more specialized pelagic Arctic charr and benthic feeding three-spined sticklebacks. Whereas generalist species are often found to struggle under competition from multiple directions (e.g. Werner 1977), this is not the case for Faroese trout, since in no lakes does it face competition from both sides. Besides the population effects of competition on population niche use characteristics, we have shown that individual trout specialize in pelagic/benthic habitat use whenever the lake characteristics allow this. Lastly, our study illustrates the complexity of niche use in freshwater lakes and the potential shortcomings of applying a one-dimensional axis for describing niche use.

Acknowledgements We are grateful to Jane Stougaard Pedersen, Karina Jensen and Lissa Skov Hansen for identification of zooplankton samples. Special thanks go to Kirsten Landkildehus Thomsen for chemical analysis and Anne Mette Poulsen for manuscript editing. We also wish to thank Juana Jacobsen and Kathe Møgelvang for graphical layout. The project was partly funded by the Carlsberg Foundation, The Nordic Arctic Research Programme 1999–2003 and The Danish North Atlantic Research Programme. The study was also supported by the EU projects EUROLIMPACS (www.eurolimpacs.ucl.ac. uk) and WISER (www.wiser.eu), REFRESH, CRES, Greenland Research Centre and by Galathea 3. Furthermore, we thank Andy Jones, Geraldine Thiere and Karin Olsson for valuable comments on the manuscript.

References

- Amsinck SL, Strzelczak A, Bjerring R, Landkildehus F, Lauridsen TL, Christoffersen K, Jeppesen E (2006) Lake depth rather than fish planktivory determines cladoceran community structure in Faroese lakes—evidence from contemporary data and sediments. Freshw Biol 51:2124– 2142
- Amundsen P-A, Knudsen R, Andersen K (2007) Intraspecific competition and density dependence of food consumption and growth in Arctic charr. J Anim Ecol 76:149–158
- Appelberg M, Berger H-M, Hesthagen T, Kleiven E, Kurkilahti M, Raitaniemi J, Rask M (1995) Development and intercalibration of methods in Nordic freshwater fish monitoring. Water, Air, & Soil Pollution 85:401–406
- Bennington CC, Thayne WV (1994) Use and misuse of mixedmodel analysis of variance in ecological studies. Ecology 75:717–722
- Bolnick DI, Svanbäck R, Araújo MS, Persson L (2007) Comparative support for the niche variation hypothesis that generalized populations also are more heterogeneous. Proc Natl Acad Sci USA 104:10075–10079
- Chase JM, Leibold MA (2003) Ecological niches: linking classical and contemporary approaches. University of Chicago Press, Chicago, USA
- Christoffersen K, Pålsson C, Kritzberg E, Granéli W (2002) Abundance and biomass of microbial communities in relation to phyto- and bacterioplankton production in five Faroese lakes. Ann Soc Sci Færoensis Suppl 36:59–69
- Domenici P, Turesson H, Brodersen J, Brönmark C (2008) Predator-induced morphology enhances escape locomotion in crucian carp. P Roy Soc Lond Ser B 275:195–201

- Forseth T, Ugedal O, Jonsson B, Fleming IA (2003) Selection on Arctic charr generated by competition from Brown trout. Oikos 101:467–478
- Gasith A (1991) Can littoral resources influence ecosystem processes in large, deep lakes? Verh Int Ver Limnol 24:1073–1076
- Hansson S (1995) Effects of exploitative food competition on food niche dynamics—a simulation analysis. Ecol Modell 77:167–187
- Hershey AE, Beaty S, Fortino K, Kelly S, Keyse M, Luecke C, O'Brien WJ, Whalen SC (2006) Stable Isotope Signatures of Benthic Invertebrates in Arctic Lakes Indicate Limited Coupling to Pelagic Production. Limnol Oceanogr 51:177–188
- Horppila J, Ruuhijärvi J, Rask M, Karppinen C, Nyberg K, Olin M (2000) Seasonal changes in the diets and relative abundances of perch and roach in the littoral and pelagic zones of a large lake. J Fish Biol 56:51–72
- Hubbell SP (2001) The Unified Neutral Theory of Species Abundance and Diversity. Princeton University Press, Princeton, NJ
- Hutchinson GE (1957) Concluding remarks. Cold Springs Harbor Symp Quant Biol 22:415–427
- Hutchinson GE (1959) Homage to Santa Rosalia or why are there so many kinds of animals. Am Nat 93:145–159
- Jansen PA, Slettvold H, Finstad AG, Langeland AL (2002) Niche segregation between Arctic char (*Salvelinus alpinus*) and Brown trout (*Salmo trutta*): an experimental study of mechanisms. Can J Fish Aquat Sci 59:6–11
- Jennions MD, Telford SR (2002) Life-history phenotypes in populations of *Brachyrhaphis episcopi* (Poeciliidae) with different predator communities. Oecologia 132:44–50
- Jensen JP, Landkildehus F, Søndergaard M, Jeppesen E, Christoffersen K (2002) Water chemistry of five lakes at the Faroe Islands. Ann Soc Sci Færoensis Suppl 36:34–38
- Jeppesen E, Jensen JP, Søndergaard M, Lauridsen TL, Pedersen LJ, Jensen L (1997) Top-down control in freshwater lakes: the role of nutrient state, submerged macrophytes and water depth. Hydrobiologia 342(343):151–164
- Jeppesen E, Christoffersen K, Landkildehus F, Lauridsen T, Amsinck S (2001) Fish and crustaceans in northeast Greenland lakes with special emphasis on interactions between Arctic charr (*Salvelinus alpinus*), *Lepidurus arcticus* and benthic chydorids. Hydrobiologia 442:329–337
- Jeppesen E, Christoffersen K, Malmquist HJ, Faafeng B, Hansson L-A (2002a) Ecology of five Faroese lakes: summary and synthesis. Ann Soc Sci Færoensis Suppl 36:126–139
- Jeppesen E, Landkildehus F, Lauridsen TL, Jensen JP, Bjerring R, Søndergaard M, Amsinck SL (2002b) Food web interactions in five Faroese lakes tracked by stable isotopes. Ann Soc Sci Færoensis Suppl 36:114–125
- Jeppesen E, Jensen JP, Jensen C, Faafeng B, Hessen DO, Søndergaard M, Lauridsen T, Brettum P, Christoffersen K (2003) The impact of nutrient state and lake depth on topdown control in the pelagic zone of lakes: a study of 466 lakes from the temperate zone to the arctic. Ecosystems: 313–325
- Jonsson B, Jonsson N, Hindar K, Northcote TG, Engen S (2008) Asymmetric competition drives lake use of coexisting salmonids. Oecologia 157:553–560

- Kahilainen K, Lehtonen H (2002) Brown trout (Salmo trutta L.) and Arctic charr (Salvelinus alpinus (L.)) as predators on three sympatric whitefish (Coregonus lavaretus (L.)) forms in the subarctic Lake Muddusjarvi. Ecol Freshwat Fish 11:158–167
- Kelly CD, Godin JGJ, Abdallah G (2000) Geographical variation in the male intromittent organ of the Trinidadian guppy (*Poecilia reticulata*). Can J Zool 78:1674–1680
- Klemetsen A, Amundsen P-A, Grotnes PE, Knudsen R, Kristoffersen R, Svenning M-A (2002) Takvatn through 20 years: long-term effects of an experimental mass removal of Arctic charr, *Salvelinus alpinus*, from a subarctic lake. Environ Biol Fish 64:39–47
- Klemetsen A, Amundsen P-A, Dempson JB, Jonsson B, Jonsson N, O'Connel MF, Mortensen E (2003) Atlantic salmon Salmo salar L., Brown trout Salmo trutta L. and Arctic charr Salvelinus alpinus (L.): a review of aspects of their life histories. Ecol Freshwat Fish 12:1–59
- L'Abée-Lund JH, Langeland A, Sægrov H (1992) (1992) Piscivory by Brown trout Salmo trutta L. and Arctic charr Salvelinus alpinus (L.) in Norwegian lakes. J Fish Biol 41:91–101
- L'Abée-Lund JH, Aass P, Sægrov H (2002) Long-term variation in piscivory in a Brown trout population: effect of changes in available prey organisms. Ecol Freshwat Fish 11:260– 269
- Landkildehus F, Jeppesen E, Jensen JP, Dali S (2002) Lake descriptions. Ann Soc Sci Færoensis Suppl. 36 28–33.
- Langeland A, L'Abée-Lund JH, Jonsson B, Jonsson N (1991) Resource partitioning and niche shift in Arctic charr, *Salvelinus alpinus* and Brown trout, *Salmo trutta*. J Anim Ecol 60:895–912
- Langerhans RB, Layman CA, Shokrollahi M, DeWitt T (2004) Predator-driven phenotypic diversification in *Gambusia affinis*. Evolution 58:2305–2318
- Leips J, Travis J (1999) The comparative expression of life history traits and its relationship to the numerical dynamics of four populations of the least killifish. J Anim Ecol 68:595–616
- MacArthur RH, Levins R (1967) The limiting similarity, convergence and divergence of coexisting species. Am Nat 101:377–385
- Malmquist HJ (1992) Phenotype-specific feeding behaviour of two Arctic charr Salvelinus alpinus morphs. Oecologia 3:354–361
- Malmquist HJ, Ingimarsson F, Jóhannsdóttir EE, Gíslason D, Snorrason SS (2002) Biology of Arctic charr (*Salvelinus alpinus*) and Brown trout (*Salmo trutta*) in four Faroese lakes. Ann Soc Sci Færoensis Suppl 36:94–103
- Mehner T, Holmgren K, Lauridsen TL, Jeppesen E, Diekmann M (2007) Lake depth and geographical position modify

lake fish assemblages of the European 'Central Plain' ecoregion. Freshwat Biol 52:2285-2297

- Post DM (2002) Using stable isotopes to estimate trophic position: models, methods, and assumptions. Ecology 83:703–718
- Post DM, Layman CA, Arrington DA, Takimoto G, Quattrochi J, Montaña CG (2007) Getting to the fat of the matter: models, methods and assumptions for dealing with lipids in stable isotope analyses. Oecologia 152:179–189
- Reznick DN (1989) Life-history evolution in guppies: 2. Repeatability of field observations and the effects of season on life histories. Evolution 43:1285–1297
- Reznick DN, Endler JA (1982) The impact of predation on life history evolution in Trinidadian guppies (*Poecilia reticulata*). Evolution 36:160–177
- Riget F, Jeppesen E, Landkildehus F, Lauridsen TL, Geertz-Hansen P, Christoffersen K, Sparholt H (2000) Landlocked Arctic charr (*Salvelinus alpinus*) population structure and lake morphometry in Greenland – is there a connection? Polar Biol 23:550–558
- Saksgård R, Hesthagen T (2004) A 14-year study of habitat use and diet of Brown trout (*Salmo trutta*) and Arctic charr (*Salvelinus alpinus*) in Lake Atnsjoen, a subalpine Norwegian lake. Hydrobiologia 521:187–199
- Schluter D, McPhail JD (1992) Ecological character displacement and speciation in stickleback. Am Nat 140:85–108
- Schoener TW (1982) The controversy over interspecific competition. Am Sci 70:586–595
- Søndergaard M, Jeppesen E, Jensen JP (2005) Pond or lake: does it make any difference? Arch Hydrobiol 162:143–165
- Svanbäck R, Persson L (2009) Population density fluctuations change the selection gradient in Eurasian perch. Am Nat 173:507–516
- Tilman D (1987) The importance of the mechanisms of interspecific competition. Am Nat 129:769–774
- Vadeboncoeur Y, Vander Zanden MJ, Lodge DM (2002) Putting the lake back together: Reintegrating benthic pathways into lake food web models. Bioscience 52:44–54
- Vadeboncoeur Y, Jeppesen E, Vander Zanden MJ, Schierup H-H, Christoffersen K, Lodge DM (2003) From Greenland to green lakes: Cultural eutrophication and the loss of benthic pathways in lakes. Limnol Oceanogr 48:1408–1418
- Vadeboncoeur Y, Peterson G, Vander Zanden MJ, Kalff J (2008) Benthic algal production across lake size gradients: interactions among morphometry, nutrients, and light. Ecology 89:2542–2552
- Werner EE (1977) Species packing and niche complementarity in three sunfishes. Am Nat 111:553–578
- Werner EE, Gilliam JF (1984) The ontogenetic niche and species interactions in size-structured populations. Annu Rev Ecol Syst 15:393–425